Understanding Real-World Practice of Cognitive Screening and Assessment by Therapy Providers in Post-Acute Care

by

Stephanie Rouch

BS Special Education, Vanderbilt University, 2010

Master of Occupational Therapy, University of Pittsburgh, 2017

Submitted to the Graduate Faculty of the

School of Health and Rehabilitation Sciences in partial fulfillment

of the requirements for the degree of

Doctor of Philosophy

University of Pittsburgh

2022

UNIVERSITY OF PITTSBURGH

SCHOOL OF HEALTH AND REHABILITATION SCIENCES

This dissertation was presented

by

Stephanie Rouch

It was defended on

November 15, 2022

and approved by

Elizabeth Skidmore, Professor, Department of Occupational Therapy

Juleen Rodakowski, Associate Professor and Chair, Department of Occupational Therapy

Lauren Terhorst, Professor, Department of Occupational Therapy

Tiffany Gary-Webb, Associate Professor, Departments of Epidemiology and Behavioral and Community Health Sciences

Dissertation Chair: Natalie Leland, Professor and Vice Chair for Research, Department of Occupational Therapy

Copyright © by Stephanie Ann Rouch

2022

Understanding Real-World Practice of Cognitive Screening and Assessment by Therapy Providers in Post-Acute Care

Stephanie Rouch, MOT, OTR/L

University of Pittsburgh, 2022

At least 30-60% of older adults receiving post-acute care have cognitive impairments. If unaddressed, these impairments place older adults at risk of poor outcomes. Timely identification of older adults with cognitive impairments can influence patient and system outcomes. However, limited evidence exploring real-world post-acute care practices suggests there are inconsistent practices for identification of cognitive impairments. To mitigate risk of poor outcomes for this patient population, it is essential to first understand current practices and provider experiences of identifying cognitive impairments in post-acute care. Understanding current practices can inform future efforts to improve care quality and ultimately lead to positive patient outcomes.

To understand current practices, this dissertation focused on three aims. First, we examined electronic health record documentation for therapy providers in post-acute care to understand current documented practices of cognitive screening and assessment. We found evidence of cognitive screening for approximately 40 percent of older adults receiving post-acute care. Evidence of standardized assessment was observed in less than two percent of the cohort.

Second, we interviewed 18 therapy providers across post-acute care settings to explore their experiences of screening and assessing cognition, as well as what factors influenced their decision making processes. We found providers preferred to use informal observation over standardized assessments. Documentation patterns of therapy providers varied broadly across disciplines and settings due to varying documentation goals and lack of standard guidelines.

Third, we merged the quantitative and qualitative data. We found misalignment between

iv

clinical documentation and provider reports of cognitive screening, assessment, and documentation in post-acute care. All therapy providers reported consistently screening for cognitive impairments, though it was inconsistently documented in the electronic health record.

Overall, these findings provide information to inform efforts to improve care quality for older adults with cognitive impairments. Future studies should (a) examine patient, caregiver, and provider priorities of cognitive screening and assessment, (b) include patients from diverse geographic regions and social backgrounds in quantitative and qualitative studies, and (c) explore the relationship between documentation of cognitive screening and assessment with stakeholder prioritized outcomes. These efforts can ultimately improve care quality and outcomes for older adults with cognitive impairments.

Table of Contents

Prefacexiii
1.0 Introduction
1.1 Significance1
1.1.1 Post-Acute Care Policies and Payment1
1.1.2 Importance of Assessing Cognitive Function1
1.1.2.1 Defining Cognitive Impairments1
1.1.2.2 Prevalence of Cognitive Impairments
1.1.2.3 Disparities with Cognitive Impairments2
1.1.2.4 Impact of Cognitive Impairments
1.1.2.5 Identification of Cognitive Impairments
1.1.3 Gap in the Literature4
1.1.4 Methods to Understand Current Practices4
1.1.5 Guiding Framework6
1.1.6 Stakeholder Engagement7
1.2 Specific Aims7
2.0 Examining Real-World Therapy Practices of Cognitive Screening and Assessment
in Post-Acute Care9
2.1 Introduction9
2.2 Methods 11
2.2.1 Data Sources11
2.2.2 Stakeholder Engagement12

2.2.3 Variable Operationalization13
2.2.3.1 Process Variable: Cognitive Screening and Assessment
2.2.3.2 Contextual Variables 15
2.2.3.3 Outcome Variable16
2.2.4 Statistical Approach16
2.2.4.1 Frequency of Cognitive Screening and Assessment
2.2.4.2 Relationship Between Patient Factors and Cognitive Screening and
Assessment17
2.2.4.3 Relationship Between Cognitive Screening and Assessment with 30-
day Readmissions17
2.3 Results
2.3.1 Sample
2.3.2 Frequency of Cognitive Screening and Assessment Documentation20
2.3.3 Relationship Between Cognitive Screening and Assessment with Patient
Factors21
2.3.4 Relationship Between Cognitive Screening and Assessment with 30-day
Readmissions24
2.3.5 Post Hoc Analysis26
2.4 Discussion
2.5 Conclusion
3.0 Exploring Therapists' Experiences Identifying Cognitive Impairments in Post-
Acute Care
3.1 Introduction

3.2 Methods
3.2.1 Design
3.2.2 Conceptual Framework32
3.2.3 Sampling and Recruitment32
3.2.3.1 Post-Acute Care Sites 32
3.2.3.2 Rehabilitation Providers
3.2.3.3 Stakeholder Advisory Committee 33
3.2.4 Interview Guide Development34
3.2.5 Procedure for Participants34
3.2.6 Data Analysis
3.2.7 Ethics and Rigor35
3.2.7.1 Informed Consent and Compensation
3.2.7.2 Trustworthiness
3.3 Results
3.3.1 THEME 1: Therapists routinely conducted cognitive screening on initial
evaluation through task performance and informal observation, prior to or in place
of standardized assessments41
3.3.2 THEME 2: Documentation habits varied based on multiple conflicting goals
and lack of guidelines44
3.3.3 THEME 3: Therapists' approach to cognitive screening and assessment was
honed on the job through clinical experience and trial and error45

3.3.4 THEME 4: Patient diagnosis, emerging medical conditions, and goals most
strongly influenced therapists' approach to cognitive screening and assessment.
3.3.5 THEME 5: Roles and responsibilities for conducting and communicating
cognitive screening and assessment are implicit46
3.3.6 THEME 6: The end goal of cognitive screening and assessment was
determining patient's degree of <i>safety</i> in their environment47
3.4 Discussion 48
3.5 Conclusion 50
4.0 Examining Similarities and Differences Between Documentation and Therapist
Perspectives of Identifying Cognitive Impairments in Post-Acute Care
4.1 Introduction
4.2 Methods 52
4.2.1 Conceptual Framework52
4.2.2 Design
4.2.3 Participants and procedures54
4.2.3.1 Data Collection54
4.2.3.2 Data Analysis55
4.3 Results
4.3.1 Process (Table 11)60
4.3.2 Context (Table 12)63
4.3.3 Outcomes (Table 13)
4.4 Discussion

4.5 Conclusion and Future Directions	
5.0 Discussion	
5.1 Synthesis of Findings	
5.1.1 Processes	73
5.1.2 Context	74
5.1.3 Outcomes	75
5.2 Limitations	
5.3 Future Directions	
5.3.1 Process	77
5.3.2 Context	
5.3.3 Outcomes	79
5.4 Conclusion	
Bibliography	

List of Tables

Table 1: Top Ten CMS Diagnoses 12
Table 2: Discrete Cognition Fields Across Therapy Disciplines and Post-Acute Care Settings
Table 3: Demographics
Table 4: Documentation of Cognitive Screening Across Post-Acute Care Settings 21
Table 5: Relationship Between Documentation of Cognitive Screening and Patient Factors
Table 6: Relationship Between Documentation of Cognitive Screening and 30-day
Readmissions 25
Table 7: Differences Between Patients with Total Hip or Knee Joint Replacement and Al
Other Diagnoses
Table 8: Participant Characteristics 38
Table 9: Practice Patterns Across Disciplines and Settings 43
Table 10: Qualitative Themes 57
Table 11: Joint Display for the Process of Care
Table 12: Joint Display for Context 65
Table 13: Joint Display for Outcomes

List of Figures

Figure 1: Sequential Mixed Methods Design	5
Figure 2: Conceptual Framework	6
Figure 3: Sampling Frame	37
Figure 4: Relationship Between Conceptual Framework and Themes	40
Figure 5: Sequential Mixed Methods Design	53

Preface

My deepest thanks to mentors, dear friends, and loved ones for providing support and guidance in conducting this dissertation. It is a great privilege to work with scholars on generating new knowledge that has the potential to improve lives. A perhaps even greater privilege is the opportunity to gain deeper self-knowledge that leads to growth and fullness. I am grateful.

1.0 Introduction

1.1 Significance

1.1.1 Overview and Brief History of Post-Acute Care Policies and Payment

Medicare's prospective payment system that passed in 1984 incentivized hospital efficiency and resulted in a proliferation of post-acute skilled nursing and home health care.^{1,2} To mitigate the consequence of excess spending from the prospective payment system, the Affordable Care Act that passed in 2009 aimed to align payment incentives for hospitals and post-acute care settings.¹ Subsequently, the Improving Medicare Post-Acute Care Transformation Act of 2014 built on the Affordable Care Act by calling for standardizing data elements across post-acute settings.^{3,4} Standardized data elements were intended to allow for comparisons among patients across post-acute settings to inform value-based purchasing.^{3,4} Cognitive function was one of the prioritized areas for standardized assessment across post-acute settings.^{3,5}

1.1.2 Importance of Assessing Cognitive Function

1.1.2.1 Defining Cognitive Impairments

The Diagnostic and Statistical Manual defines dementia as significant declines (e.g., two or more standard deviations from age-adjusted norms) in one or more domains of cognitive function, which impacts independence in daily activities.^{6,7} Domains include complex attention, executive function, learning and memory, language, perceptual motor function, and social cognition.^{6,7} Mild cognitive impairments are defined as less significant declines (e.g., one standard

deviation below age-adjusted norms) in one or more areas.⁶⁻⁸ Cognitive impairments, or declines in domains of cognitive function, co-occur with vascular, neurological, musculoskeletal, and metabolic diseases.⁹

1.1.2.2 Prevalence of Cognitive Impairments

Using this broad definition, approximately fifteen percent of community-dwelling older adults experience cognitive impairments.¹⁰ Estimates are higher for those admitted to the hospital and post-acute care.¹¹⁻¹⁸ For example, approximately thirty percent of older adults admitted to the hospital, ¹¹⁻¹⁴ fifty percent of patients admitted to inpatient rehabilitation, ¹⁵⁻¹⁷ and over sixty percent of older adults admitted to skilled nursing have cognitive impairments.¹⁸ While the severity may vary based on diagnosis, vascular (e.g., stroke, heart failure), neurological (e.g., Parkinson's), musculoskeletal (e.g., joint replacement), and metabolic diseases (e.g., diabetes) all are associated with cognitive impairments.^{11-14,19-22}

1.1.2.3 Disparities with Cognitive Impairments

Racial and ethnic disparities exist among this high risk population of older adults with cognitive impairments.²³⁻²⁶ Older adults identifying as African American or Hispanic are one and a half to two times, respectively, more likely to develop dementia compared to White counterparts.²⁰ Factors associated with disparities in cognition include racism and discrimination, comorbidities, lifestyle factors, wealth, and childhood adversity.^{23,27-30} All aforementioned factors put stress on the body in a way that may speed up cognitive decline.³¹ These aforementioned risk factors are more prevalent for older adults from minoritized racial and ethnic backgrounds.³² Given these risk factors for ongoing disparities in cognitive impairments, it is critical to continue to

examine care delivery in the context of race and ethnicity to move towards health equity instead of exacerbating disparities.³³

1.1.2.4 Impact of Cognitive Impairments

Cognitive impairments impact achievement of desired patient outcomes, including successful community discharge (i.e., being discharged back to the community and remaining there at least 30-days) and safe participation in daily activities.³⁴⁻⁴³ This may be because impairments contribute to difficulties in managing medications and complex routines which can result in a failed care transition.^{21,22} Impairments also place patients at higher risk of adverse events (e.g., accidental falls), hospitalization and rehospitalizations, longer lengths of hospital stay, and mortality.^{12,14,34-43} Cognitive impairments are associated with up to 40% higher odds of preventable rehospitalizations.^{12,13,37} Further, over 90% of hospitalized older adult patients who were readmitted to the hospital within one year had cognitive impairments.¹⁴

1.1.2.5 Identification of Cognitive Impairments

To mitigate poor outcomes for older adults with cognitive impairments, one strategy is to ensure systematic identification of cognitive impairments and corresponding intervention to promote positive outcomes.^{14,39,44-48} Cognitive impairments can be identified through clinical judgment, team consensus, patient or caregiver report, or standardized assessments.^{9,49} This dissertation focused on the use of clinical judgment, hereafter referred to as cognitive screening, and standardized cognitive assessment. International survey studies suggest that post-acute therapy providers frequently use informal observation of patients performing everyday tasks to screen for cognitive impairments.^{50,51} Standardized assessments used to detect cognitive impairments can include assessments of cognitive status during discrete tasks (e.g., Montreal Cognitive Assessment) or functional daily activities (e.g., Performance Assessment of Self-Care Skills).⁵²⁻⁵⁴ Identifying cognitive impairments through screening or assessment can then guide appropriate intervention.^{9,14,39,44-48,55} For example, metacognitive interventions and environmental modifications may lead to improved outcomes for older adults with cognitive impairments, which can be delivered by post-acute therapy providers. To do so, cognitive impairments must first be identified.^{47,56}

1.1.3 Gap in the Literature

There is a paucity of evidence detailing the extent to which cognitive impairments are identified in real-world United States post-acute settings by therapy providers.^{50,57} Considerable science exists on current practice recommendations for identifying cognitive impairments in primary care, yet no studies within the United States focus on (a) therapy providers or (b) the post-acute care context.^{26,58,59} International studies indicate post-acute therapy providers rarely identify cognitive impairments through use of standardized assessments, and instead rely on informal observation of participation in daily activities.^{50,51,60} It is unknown if practitioners in the United States follow the same trend of limiting standardized assessments in favor of observation.^{57,61} Thus, examining current practices is warranted as a first step in improving care quality for this population.^{62,63}

1.1.4 Methods to Understand Current Practices

To understand current practices, health services researchers have used electronic health record documentation to characterize care.⁶⁴⁻⁶⁶ Specifically, physician and nurse researchers have quantified electronic health record data to inform quality improvement for patients with falls, hypertension, or heart failure.⁶⁴⁻⁶⁶ Translating their efforts to characterize current post-acute care

practices of identifying cognitive impairments can lead to future efforts to improve care delivery for this population.

However, electronic health record data alone are insufficient for understanding the healthcare context influencing the decisions and processes for identifying cognitive impairments.^{63,64,67,68} Exploring provider perspectives of care delivery is a crucial complement to examining electronic health record documentation when the end goal is optimizing care quality.⁶⁷⁻⁶⁹ Employing mixed methods approaches can provide the most robust and holistic understanding of current practices, as the strengths of qualitative and quantitative findings can complement each other.⁷⁰⁻⁷² Thus, the dissertation characterized real-world rehabilitation practices for identifying cognitive impairments in post-acute care through a sequential, explanatory mixed methods design (Figure 1).

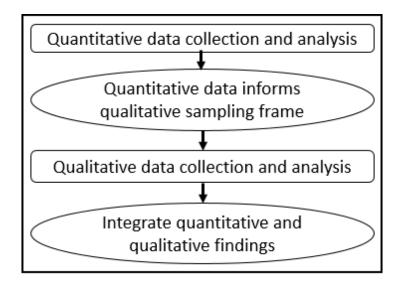


Figure 1: Sequential Mixed Methods Design

1.1.5 Guiding Framework

Grounding the exploration of documentation and provider experiences in Donabedian's healthcare quality framework provides a lens for examining how the healthcare context (e.g., provider training) influences care delivery and outcomes.⁷³⁻⁷⁹ The Systems Engineering Initiative for Patient Safety (SEIPS) builds on Donabedian's framework by expanding contextual factors, such as patient characteristics and organizational culture (see Figure 2).^{73,75} The context includes variables at the patient, provider, organizational, and policy level, considering all levels can influence provider actions and outcomes.⁸⁰ Bidirectional arrows between context, process, and outcome indicate the interdependencies of these three components in determining overall quality.^{75,81} The conceptual framework was chosen to examine the relationship between contextual factors (e.g., post-acute setting), processes of care, (e.g., cognitive screening) and outcomes (e.g. readmissions).⁷⁰⁻⁷² Through understanding real-world post-acute setting in which care delivery occurs, researchers will be better equipped to address contextual factors to improve care quality for older adults with cognitive impairments.⁸²

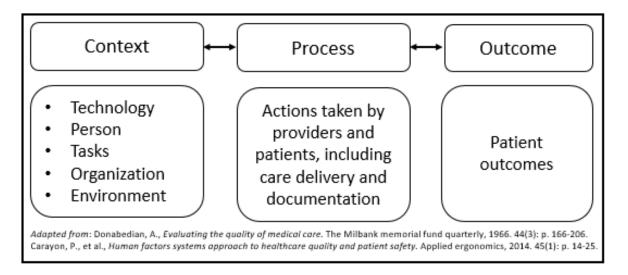


Figure 2: Conceptual Framework

1.1.6 Stakeholder Engagement

Health services researchers have engaged stakeholders throughout the research process as an additional strategy to enhance quality of care.⁸³⁻⁸⁵ Engaging stakeholders contributes to enhanced relevance of findings through improved data collection (e.g., refinement of the interview guide) and interpretation of results.⁸⁴⁻⁸⁶ Accordingly, this dissertation engaged post-acute care stakeholders with diverse perspectives (i.e., healthcare administrator, clinician, patient). Integration of their lived experiences contributed to enhanced relevance of findings, as well as contributed to shared understanding of research among non-research stakeholders.

1.2 Specific Aims

To gain a robust understanding of current practices, this dissertation characterized contemporary post-acute care identification of cognitive impairments with consideration of the healthcare context. Results provide a foundation for future efforts to enhance contextual factors that facilitate identification and documentation of cognitive impairments through the following specific aims.

AIM 1: Characterized contemporary cognitive screening and assessment documentation by therapy providers in post-acute care (Chapter 2). The study merged Medicare claims data with electronic health record documentation of the post-acute care stay. Frequencies and associations among cognitive screening and assessment processes with contextual factors (e.g., organizational culture), and outcomes (i.e., readmissions) were examined. **AIM 2: Explored rehabilitation providers' perspectives of identifying cognitive impairments in post-acute care (Chapter 3).** This qualitative study used a multiple case study design with rehabilitation therapy providers. Using purposive and maximum variation sampling, the study team recruited at least two sites per post-acute setting (i.e., inpatient rehabilitation, skilled nursing, home health) and patient populations served. Within each site, the study team recruited a cluster of therapy providers from each discipline (i.e., occupational, physical, speech therapy) to gain an understanding of how the therapy team addressed cognitive impairments in their specific organizational context. Results included themes related to the healthcare context, process of identifying cognitive impairments, and outcomes of older adults with cognitive impairments in post-acute care.

AIM 3: Identified similarities and differences of current practices of identifying cognitive impairments in post-acute care according to electronic health record documentation and provider perspectives (Chapter 4). Using a mixed methods integrative approach, the study merged findings from Aims 1 and 2 to describe similarities and differences in processes and influences of cognitive screening and assessment.

The dissertation studies are relevant, because they provide valuable data that inform steps toward improving post-acute care quality for older adults with cognitive impairments.

2.0 Examining Real-World Therapy Practices of Cognitive Screening and Assessment in

Post-Acute Care

This manuscript was accepted for publication in the Journal of American Medical Directors Association and is reproduced here with permission from Elsevier.

Citation: Rouch S, Terhorst LA, Skidmore ER, Rodakowski J, Gary-Webb TL, & Leland NE (in press). Examining real-world therapy practice of cognitive screening and assessment in post-acute care. Journal of the American Medical Directors Association.

2.1 Introduction

Cognitive impairments occur for 15-35% of older adults receiving hospital care and 30-60% receiving post-acute care.^{11,13,14,17,18,38} They can co-occur across a broad range of conditions, including vascular (e.g., heart failure), neurological (e.g., Parkinson's), musculoskeletal (e.g., joint replacement), and metabolic diagnoses (e.g., diabetes).^{11,13,19}

Evidence of poor outcomes and health inequities for older adults with cognitive impairments highlight the need to address healthcare quality.^{38,87} Poor outcomes include medication non-adherence, increased falls, and failed care transitions.⁸⁸⁻⁹¹ These outcomes are more prevalent among older adults identifying as Black/African American compared to White counterparts, further highlighting the need to improve healthcare quality in the identification of cognitive impairments.^{24,25}

Older adults transitioning from acute care to post-acute care are a high-risk population requiring intensive rehabilitation, including occupational, physical, and speech therapy.⁹² Rehabilitation therapy providers are key members of the multidisciplinary team to identify

cognitive impairments.^{3,47,56,93} Once cognitive impairments are identified, therapy providers can incorporate evidence-based guidelines in daily treatments, caregiver training, and care transition planning.^{38,47,56,93} For example, metacognitive interventions and environmental modifications have been shown to lead to improved outcomes for patients with stroke or hip fracture, respectively.^{47,56}

Thus, targeting rehabilitation therapy identification of cognitive impairments may lead to improved outcomes.⁹² Accordingly, health system leaders have identified cognitive screening and assessment as a practices that should be implemented for every patient in post-acute care.⁹⁴ Policy efforts have also called for routine implementation of cognitive assessment to promote improved care coordination. Specifically, the Improving Medicare Post-Acute Care Transformation Act has generated heightened awareness for the need to implement standardized data measures for cognitive status among Medicare patients across post-acute settings.⁹⁵

The evaluation of electronic health record documentation provides opportunities to understand current practices and inform future quality initiatives.⁶⁴⁻⁶⁶ Current studies use frameworks that incorporate the healthcare context.⁶⁴⁻⁶⁶ For example, Donabedian's healthcare quality framework and the Systems Engineering Initiative for Patient Safety provide the opportunity to explore the relationship between the healthcare context, process, and outcomes.^{67,75} The healthcare context includes integrating social determinants of health (e.g., education, income) into analyses, given their relationship with access, quality, and outcomes.^{96,97} Thus, the Donabedian Healthcare Quality and Systems Engineering Initiative for Patient Safety Framework guided the research questions and analytic approach.

This study examined current post-acute care practices of identifying cognitive impairments by therapy providers by quantifying cognitive screening and assessment in the electronic health record documentation. Results can elucidate current practice patterns to guide future quality improvement by answering the research questions: What is current therapy documentation of cognitive screening and assessment across post-acute settings? What is the relationship between documentation of cognitive screening with patient factors and outcomes?

2.2 Methods

2.2.1 Data Sources

This analysis used Medicare claims and electronic health record data from one large health system in one geographic region, as well as census data merged at the facility zip code level.⁹⁸ Data were sourced from patient-level admissions to one of 13 hospitals between September 1, 2016 to October 31, 2018. Patients were included in the analysis if they were 65 years or older and were admitted to the hospital for one of the top ten most frequent diagnoses provided to the Centers for Medicare and Medicaid in the billing process⁹⁹ (Table 1). Included patients were discharged from the hospital by September 30, 2018 to post-acute care as their first discharge site from hospital discharge. Electronic health record therapy documentation had to correspond to dates in post-acute care from the Medicare claims file, including occupational, physical, or speech therapy. Over the two-year period, only a patient's first acute care hospitalization qualified them for inclusion in the study.

Diagnostic Group	DRG Code
Total hip/knee joint replacement	(MS-DRG 469, 470)
Septicemia or severe sepsis	(MS-DRG 870-872)
Heart failure & shock	(MS-DRG 291–293)
Stroke	(MS-DRG 61–66)
Simple pneumonia & pleurisy	(MS-DRG 193–195)
Renal failure	(MS-DRG 682–684)
Kidney & urinary tract infection	(MS-DRG 689–690)
Chronic obstructive pulmonary disease	(MS-DRG 190–192)
Hip & femur procedure except major joint	(MS-DRG 480-482)
Cellulitis	(MS-DRG 602, 603)

Table 1: Top Ten CMS Diagnoses

2.2.2 Stakeholder Engagement

The study team collaborated health system leaders, clinicians, and information technology experts from the health system where the data were pulled. Health system leadership nominated six expert clinicians across disciplines (e.g., occupational therapy, physical therapy, speech language pathology). They represented the settings where post-acute care patients receive care throughout the episode (e.g., acute care, skilled nursing, home health). They participated in individual and group conference calls and emails. The expert panel prioritized cognitive screening and assessment as one of four key practices they expected rehabilitation therapists to perform for all patients to facilitate a safe and effective discharge. The panel guided the research team in identifying where cognitive screening and assessment were documented in each of the care settings. The study team collaborated with information technology experts through email and phone calls, who provided input on the format of the electronic health record data fields.

2.2.3 Variable Operationalization

Guided by Donabedian's healthcare quality framework and the Systems Engineering Initiative for Patient Safety framework, the study explored the relationship between documentation of cognitive screening (i.e., process) with patient factors (i.e., context) and 30-day readmissions (i.e., outcomes). See Figure 2 for details.^{73,75}

2.2.3.1 Process Variable: Cognitive Screening and Assessment

The study team created a dichotomous indicator for any documentation of cognitive screening or assessment by occupational, physical, and speech therapy during the post-acute care stay. Cognitive screening was operationalized as any documentation on discrete cognition fields (Table 2). Electronic health record documentation systems were set up for therapists to document on these fields in all post-acute care settings, with the exception of physical therapy in home health. According to clinical and information technology stakeholders, there were no discrete fields available for physical therapy to document cognitive screening in home health.

Cognitive assessment included any formal standardized assessments in the documentation. Stakeholders reported that standardized assessments were documented in narrative cognitive comments section. The research team conducted a hand search of these narrative fields for common standardized assessments reported by stakeholders, including abbreviations and full spellings for the following assessments: Global Deterioration Scale (GDS),¹⁰⁰ Executive Function Performance Test (EFPT),¹⁰¹ Mini-Mental State Examination (MMSE),¹⁰² Montreal Cognitive Assessment (MoCA),⁵³ Performance Assessment of Self-Care Skills (PASS),⁵² and Saint Louis University Mental Status (SLUMS).¹⁰³ The first and senior author met weekly to discuss observations of what was narratively documented in the cognition comments fields to create

decision rules. The study team created a dichotomous indicator for cognitive assessment when documentation included (a) naming the assessment and (b) writing the assessment was completed OR providing a score. For example, if the cognitive comments narrative included "MoCA 26/30" or "MoCA completed," cognitive assessment was counted.

Cognitive Behavior		IRF	I	SNF			HH		
Discrete Field	OT	PT	SLP	OT	PT	SLP	OT	PT SI	LP
Affect / behavior	Χ	Х	Х	Χ	Х				
Alertness				Х	Х	Х			
Attention / focus	Х	Х	Х				Х		X
Comprehension	Χ	Х	Х						
Deficit awareness						Х			
Expression	Χ	Х	Х						
Follows directions	Х	Х	Х	Х	Х				
Global cognition	Χ	Х	Х						
Memory	Χ	Х	Х	Х	Х	Х	Х		X
Numerical reasoning								2	X
Orientation	Х	Х	Х	Х	Х	Х	Х	2	X
Problem Solving	Х	Х	Х	Х		Х		2	X
Safety awareness	Х	Х		Х	Х	Х	Х		
Sequencing							Х		

Table 2: Discrete Cognition Fields Across Therapy Disciplines and Post-Acute Care Settings

HH=home health; IRF=inpatient rehabilitation facility; OT=occupational therapy; PT=physical therapy; SLP=speech langauge pathology; SNF=skilled nursing facility

2.2.3.2 Contextual Variables

Guided by the literature and conceptual framework, contextual variables associated with cognitive impairments and care delivery were included for patient and organizational factors.^{11,13,14,38}

Patient variables included race, diagnosis, comorbidity level, sex, length of acute hospital stay, and any utilization of the intensive care unit. Patient ethnicity was not included as a variable given there was over 20% missingness. Patient race was operationalized as Black/African American, White, or other. Patient's identifying as American Indian or Alaskan Native (0.2%), Asian (0.5%), declined (0.5%), or not specified (0.6%) were collapsed into "other" as these patients collectively consisted of less than two percent of the overall sample. Patient diagnosis was the admitting hospital diagnosis (Table 1).⁹⁹ Comorbidity score was measured by the Elixhauser index.¹⁰⁴ Age was a continuous variable measured in years. Electronic health record documentation reported on a patient's sex as male or female, which was operationalized into a

single variable—female.³⁸ Length of acute hospital stay was a continuous variable measured in days.³⁸ Any utilization of the intensive care unit was operationalized into a single dichotomous variable.

Organizational variables included number of therapy disciplines received, post-acute care setting, and social determinants of health at the site level. Therapy utilization was operationalized as a categorical variable of the number of therapy disciplines providing any care, including evaluation or treatment.³⁸ Post-acute care setting was a categorical variable indicating the first setting after the index hospitalization.³⁸ Social determinants of health were integrated from public data following the process of Weech-Malondo and colleagues (2019). The study used the site zip code to capture per capita income, percentage of the population under the poverty level, percentage of population with high school education or higher, and percent unemployment rate. ^{105,106} These variables were sourced from the 2017 census data.⁹⁸

2.2.3.3 Outcome Variable

Any hospital readmission within 30 days of hospital discharge was the primary outcome given the association with cognitive impairments and prioritization by policy makers.^{14,38,88} The variable was a dichotomous indicator of any hospital admission within the same health system within 30 days of acute hospital discharge.^{11,38}

2.2.4 Statistical Approach

SAS, version 9.4 (SAS Institute, Inc., Cary, NC) was used to merge the Medicare claims data, electronic health record data, and census data prior to the analyses.

2.2.4.1 Frequency of Cognitive Screening and Assessment

Cognitive screening and assessment were examined descriptively. Data were stratified by therapy discipline and post-acute setting.

2.2.4.2 Relationship Between Patient Factors and Cognitive Screening and Assessment

Logistic regression examined the relationship between documentation of cognitive screening or assessment with patient factors. Patient race and diagnosis were the independent variables for this analysis.^{11,13,19,24,25} To ensure lack of multicollinearity, only the most relevant control variable was included when two or more control variables were strongly correlated (r>.7, p<.0001 for continuous variables; Cramer's V >.8 for categorical variables). Unemployment rate and poverty rate were excluded from the analysis given their strong correlation with education level. All other planned covariates were used. Significance level was set to p<.05. Parameter estimates, standard errors, odds ratios, and 95% confidence intervals were examined.

2.2.4.3 Relationship Between Cognitive Screening and Assessment with 30-day

Readmissions

A generalized linear model with a binary distribution was used to determine the relationship documentation of cognitive screening and 30-day readmissions.¹⁰⁷ In addition to the control variables used in the logistic regression, interaction terms for post-acute setting and (a) cognitive screening and (b) race were included. The PROC GLIMMIX procedure was used for the unconditional means model followed by an iterative process of adding predictors and control variables individually.¹⁰⁷ Significance level was set to p<.05. Parameter estimates, standard errors, odds ratios, and 95% confidence intervals were examined.

2.3 Results

2.3.1 Sample

The final sample included 2,535 patients (Table 3). The cohort was on average 77.3 (9.1) years old, 60.2% female, and 91% white. Acute length of stay was on average 4.0 (3.0) days. Patients had an average Elixhauser comorbidity index score of 2.2 (2.7). The most common admission diagnoses were total hip or knee joint replacement (41.7%) and stroke (15.3%). Ten percent of patients had an ICU stay during the index hospitalization. Of the 2,535 patients, 22.6% were discharged to inpatient rehabilitation (n=13 sites), 9.3% were discharged to skilled nursing (n=9 sites), and 68.1% were discharged to home health (n=12 locations). Most patients only received one therapy discipline (51.4%). Finally, 10.9% of the patients were readmitted to the hospital within 30 days.

	Full Cohort	Skilled nursing Cohort	Inpatient rehabilitati on Cohort	Home health Cohort
Patient sample size, n (%)	2535 (100)	235 (9.3)	574 (22.6)	1726 (68.1)
Age, M (SD)	77.3 (9.1)	82.3 (9.6)	79.6 (8.9)	75.8 (8.6)
Female, n (%)	1525 (60.2)	167 (71.1)	318 (55.4)	1040 (60.3)
Race, n (%)	1323 (00.2)	107 (71.1)	510 (55.1)	1010 (00.5)
Black or African American	182 (7.2)	33 (14.0)	43 (7.5)	106 (6.1)
Other ^a	48 (1.9)	4 (1.7)	20 (3.5)	24 (1.4)
White	2306 (91.0)	198 (84.3)	511 (89.0)	1596 (92.5)
Admission Diagnosis, n (%)	2300 (71.0)	190 (01.5)	511 (05.0)	1390 (92.3)
Total hip/knee joint replacement	1057 (41.7)	56 (23.8)	86 (15.0)	915 (53.0)
Stroke	388 (15.3)	19 (8.1)	298 (51.9)	71 (4.1)
Heart failure or shock	229 (9.0)	23 (9.8)	18 (3.1)	188 (10.9)
Septicemia or severe sepsis	165 (6.5)	28 (11.9)	31 (5.4)	106 (6.1)
Pneumonia/ pleurisy	151 (6.0)	21 (8.9)	15 (2.6)	115 (6.7)
Hip or femur procedure except major joint	129 (5.1)	29 (12.3)	77 (13.4)	23 (1.3)
Renal failure	121 (4.8)	21 (8.9)	23 (4.0)	77 (4.7)
Kidney/ UTI	121 (4.7)	21 (8.9)	17 (3.0)	83 (4.1)
Chronic obstructive pulmonary disease	116 (4.6)	10 (4.3)	5 (0.9)	101 (5.9)
Cellulitis	58 (2.3)	7 (3.0)	4 (0.7)	47 (2.7)
Length of hospital stay (days), M (SD)	4.0 (3.0)	5.7 (3.2)	4.6 (3.4)	3.6 (2.7)
Elixhauser comorbidity score, M (SD)	2.2 (2.7)	2.8 (3.1)	2.7 (2.8)	2.0 (2.5)
Intensive care utilization, n (%)	255 (10.1)	27 (11.5)	132 (23.0)	96 (5.6)
Any hospital readmission, n (%)	276 (10.9)	26 (11.1)	80 (13.9)	170 (9.9)
Number of facilities, n (%)	34 (100)	9 (26.5)	13 (38.2)	12 (35.3)
Number of therapy disciplines received ^b				
0	10 (0.4)	0 (0)	10 (4.3)	0 (0)
1	1304 (51.4)	0 (0)	5 (2.1)	1299 (75.3)
2	688 (27.1)	184 (32.1)	120 (51.1)	384 (22.2)
3	533 (21.0)	390 (67.9)	100 (42.6)	43 (2.5)
Social determinants of health by post-act	ute site zip coo	le, M (SD)		
	16906	20727	20,438	15133
Per capita income	(8091)	(7187)	(11,630)	(5980)
Percentage high school or higher	92.5 (7.6)	93.8 (3.0)	92.1 (4.4)	92.3 (8.9)
Unemployment rate, 16 years and older	2.7 (3.8)	1.4 (0.5)	2.1 (1.0)	3.1 (4.5)
Percentage below poverty, ages 24-65	15.2 (18.4)	9.6 (4.7)	20.7 (17.1)	14.1 (19.5)

Table 3: Demographics

^aincludes American Indian or Alaska Native, Asian, declined, or not specified ^bincludes occupational therapy, physical therapy, and speech language pathology

2.3.2 Frequency of Cognitive Screening and Assessment Documentation

Thirty-eight percent of the patient sample had documentation of a cognitive screening or assessment by any therapy discipline, which varied across skilled nursing (80.9%), inpatient rehabilitation (79.4%), and home health (18.5%) (Table 4). Patterns of documentation varied by discipline across settings. For patients receiving occupational therapy services, it was more frequent to have documentation of cognitive screening or assessment in skilled nursing (84.6%) and home health (71.8%) compared to inpatient rehabilitation (30.3%). In contrast, for patients receiving speech therapy services, documentation occurred for all patients in inpatient rehabilitation (100%) compared to home health (65.6%) and skilled nursing (53.3%). For patients receiving physical therapy, approximately one third of patients had documentation of cognitive screening in inpatient rehabilitation (34.8%) and skilled nursing (35.6%). Physical therapy did not document on any cognitive discrete fields in home health, as there were no discrete fields available.

Documentation of cognitive assessment was limited in skilled nursing (n=5) and home health (n=24) based on the cognition comment fields. There was no evidence of documentation of standardized assessments in inpatient rehabilitation.

	Full Cohort (n=2535)	Skilled nursing (n=235)	Inpatient rehabilitation (n=574)	Home health (n=1,726)
Type of therapy Received, n (%)				
Occupational Therapy	1228 (48.4)	221 (94.9)	574 (100)	433 (25.1)
Physical Therapy	2492 (98.3)	219 (94.0)	574 (100)	1699 (98.4)
Speech Language Pathology	559 (22.1)	105 (46.0)	390 (68.5)	64 (3.7)
Documentation of cognitive screening				
Any discipline, n (%)	965 (38.1)	190 (80.9)	456 (79.4)	319 (18.5)
Occupational Therapy, n (%)*	672 (54.7)	187 (84.6)	174 (30.3)	311 (71.8)
Physical Therapy, n (%)*	278 (11.2)	78 (35.6)	200 (34.8)	$0 (0.0)^{a}$
Speech Language Pathology, n (%)*	488 (87.3)	56 (53.3)	390 (100)	42 (65.6)
Documentation of standardized cognitive assessment, n	29	5 ^b	0	24 ^c

Table 4: Documentation of Cognitive Screening Across Post-Acute Care Settings

*Percentage of patients is based on the denominator of the number of patients receiving that therapy discipline. aPhysical therapy does not document on discrete cognitive fields in home health

^bindicates documentation of the Global Deterioration Scale, documented by speech language pathology only ^cindicates documentation of the St. Louis University Mental Status assessment, documented by speech language pathology only

2.3.3 Relationship Between Cognitive Screening and Assessment with Patient Factors

The final model with all covariates explained 58.9% of the variance in documentation of cognitive screening or assessment (Table 5). Patient race, as well as income and education level measured at the site level, were not significantly associated with documentation of cognitive screening or assessment. Compared to patients with an admitting diagnosis of total knee or hip joint replacement, patients admitted for pneumonia (OR=0.53, 95% CI:0.27, 0.999) or urinary tract infection (OR=0.52, 95% CI:0.28, 0.97) had significantly lower odds of cognitive screening or assessment. Alternatively, patients admitted for stroke had significantly higher odds (OR=2.07, 95% CI:1.13, 3.82). Post-acute setting was significantly associated with documentation of cognitive screening or assessment, where patients in inpatient rehabilitation had lower odds of

having documentation than home health (OR=0.32, 95% CI:0.21, 0.49). Patients with more comorbidities had slightly higher odds to have documentation of cognitive screening (OR=1.12, 95% CI:1.06, 1.19).

	Point Estimate	Standard Error	Odds Ratio (B)	95% Confidence Interval		
Intercept	3.38**	1.27				
Age, in years	-0.003	0.009	0.99	0.98, 1.01		
Female	0.07	0.16	1.13	0.82, 1.56		
Race						
Black or African American	0.41	0.32	1.51	0.80, 2.83		
Other ^a	-0.02	0.65	0.98	0.28, 3.50		
White		Referen	nce group			
Admission Diagnosis						
Stroke	0.73*	0.31	2.07*	1.13, 3.82		
Heart failure or shock	-0.16	0.30	0.86	0.48, 1.53		
Septicemia or severe sepsis	-0.44	0.32	0.64	0.34, 1.20		
Pneumonia/ pleurisy	-0.63*	0.32	0.53*	0.27, 0.999		
Hip or femur procedure except major joint	-0.16	0.28	0.85	0.49, 1.49		
Renal failure	-0.10	0.34	0.91	0.47, 1.77		
Kidney/ UTI	-0.66*	0.32	0.52*	0.28, 0.97		
Chronic obstructive pulmonary disease	0.33	0.37	1.39	0.67, 2.88		
Cellulitis	0.11	0.52	1.12	0.40, 3.01		
Total hip/knee joint replacement		Referen	nce group			
Length of hospital stay (days)	-0.006	0.02	0.99	0.95, 1.03		
Elixhauser comorbidity score	0.12***	0.03	1.12***	1.06, 1.19		
Intensive care utilization	-0.15	0.28	0.86	0.50, 1.49		
Number of therapy disciplines received						
0	-6.06***	1.12	0.002***	<.001, 0.02		
1	-8.00***	0.43	<.001***	<.001, <.001		
2	-2.39***	0.26	0.09***	0.06, 0.15		
23			nce group	,		
Post-acute care setting	, itererence group					
Inpatient rehabilitation	-1.00***	0.21	0.32***	0.21, 0.49		
Skilled nursing	0.30	0.25	1.27	0.77, 2.07		
Home health	6					
Social determinants of health by post-acute site zip code						
Per capita income, in dollars	0.0000002	0.000009	1.0	1.0, 1.0		
Percentage individuals completed high	0.05	1.21	1.05	0.10, 11.25		
school education or greater	0.03	1.21	1.05	0.10, 11.23		

Table 5: Relationship Between Documentation of Cognitive Screening and Patient Factors

*p<.05; **p<.01; ***p<.001 Logistic regression fit statistics: Wald chi square test, x²=513.3, df=23, p<.001; R square=.58, Max Rescaled R square=.79; AIC=3370.5

aincludes American Indian or Alaska Native, Asian, declined, or not specified

2.3.4 Relationship Between Cognitive Screening and Assessment with 30-day Readmissions

Cognitive screening was not significantly associated with 30-day readmissions (OR=0.81, 95% CI:0.53, 1.28) (Table 6). Patients admitted with a diagnosis of total hip or knee joint replacement was associated with significantly lower odds of 30-day readmissions compared to eight of the nine other diagnoses. Increased odds of readmissions were significant for each additional day spent in the hospital (OR=1.07; 95% CI:1.03, 1.11). When including interaction terms for post-acute setting with race and with cognitive screening, there were no additional significant findings.

Model	Point Estimate	Standard Error	Odds Ratios (B)	95% Confidence Interval
Intercept	-3.66*	1.15		
Cognitive screening or assessment, yes	-0.19	0.23	0.81	0.53, 1.28
Age, in years	-0.01	0.01	0.99	0.98, 1.01
Female	-0.17	0.14	0.84	0.64, 1.10
Race				
Black or African American	0.21	0.23	1.24	0.79, 1.95
Other	0.05	0.46	1.06	0.43, 2.58
White		Refere	ence Group	
Admission Diagnosis			L.	
Stroke	1.18***	0.29	3.27***	1.85, 5.76
Heart failure or shock	1.64***	0.26	5.16***	3.10, 8.57
Septicemia or severe sepsis	1.56***	0.28	4.78***	2.74, 8.35
Pneumonia/ pleurisy	1.10**	0.31	3.00**	1.64, 5.51
Hip or femur procedure except major				
joint	0.67	0.37	1.95	0.94, 4.01
Renal failure	1.20**	0.32	3.31**	1.76, 6.21
Kidney/ UTI	1.25**	0.33	3.51**	1.83, 6.73
Chronic obstructive pulmonary				
disease	1.63***	0.30	5.08***	2.81, 9.20
Cellulitis	1.32**	0.41	3.76**	1.69, 8.37
Total hip/knee joint replacement		Refere	ence Group	
Length of hospital stay (days)	0.07**	0.02	1.07**	1.03, 1.11
Elixhauser comorbidity score	-0.04	0.02	0.96	0.92, 1.01
Intensive care utilization	0.35	0.22	1.43	0.92, 2.20
Number of therapy disciplines received				,
0	1.54	0.78	4.66	0.99, 21.91
1	0.23	0.37	1.26	0.61, 2.60
2	0.10	0.25	1.10	0.68, 1.80
3		Refere	ence Group	,
Post-acute care setting			L.	
Inpatient rehabilitation	-0.20	0.25	1.22	0.75, 2.00
Skilled nursing	-0.31	0.28	0.73	0.42, 1.28
Home health		Refere	ence Group	
Per capita income, in dollars	0.00001	0.000009	1.00	1.00, 1.00
Percentage high school education or				-
greater	0.45	1.08	1.58	0.19, 13.22

Table 6: Relationship Between Documentation of Cognitive Screening and 30-day Readmissions

*p<.05; **p<.01; ***p<.001

2.3.5 Post Hoc Analysis

Patients diagnosed with a total hip or knee joint replacement were the only population reflecting an elective admission. All other admissions were due to unplanned emergent medical needs. Given that this elective admission population was associated with lower odds of 30-day readmissions when compared to other diagnoses, post hoc analyses were conducted to examine differences with other patient populations. The post-hoc analysis showed patients with total hip or knee joint replacement were significantly younger, had fewer comorbidities, were less likely to have ICU utilization, had shorter lengths of hospital stay, received fewer therapy disciplines, were less likely to be Black/African American compared to White, and were most likely to use home health (Table 7).

	Point Estimate	Standard Error	Odds Ratio (B)	95% Confidence Interva
Intercept	1.87	0.96	(2)	
Age, in years	-0.12***	0.008	0.88***	0.87, 0.90
Female	0.25*	0.12	1.29*	1.02, 1.63
Race				,
Black or African American	-0.70*	0.23	0.50*	0.32, 0.78
Other ^a	-0.52	0.47	0.60	0.24, 1.49
White			Reference grou	ıp
Length of hospital stay (days)	-0.38***	0.04	0.68***	0.64, 0.74
Elixhauser comorbidity score	-0.17***	0.03	0.84***	0.80, 0.89
Intensive care utilization, yes	1.54***	0.32	4.66***	2.50, 8.68
Number of therapy disciplines received				
0	-11.40	350.7	<.001***	<.001, >999.9
1	4.06***	0.30	57.80***	32.04, 104.29
2	2.13***	0.25	8.39***	5.12, 13.73
3			Reference grou	ıp
Post-acute care setting			-	-
Inpatient rehabilitation	1.44***	0.24	4.21***	2.64, 6.71
Skilled nursing	2.18***	0.28	8.82***	5.09, 15.29
Home health			Reference grou	ıp
Social determinants of health by post-acut	te care site zip	code		
Per capita income, in dollars	-0.00004**	0.000001	1.0**	1.0, 1.0
Percentage high school education or greater	4.98***	0.90	146.1***	24.91, 857.29

Table 7: Differences Between Patients with Total Hip or Knee Joint Replacement and All Other Diagnoses

*p<.05; **p<.01; ***p<.001 Logistic regression fit statistics: Wald chi square test, x²=679.6, df=14, p<.001; R square=.46, Max Rescaled R square=.62; AIC=3446.0 ^aincludes American Indian or Alaska Native, Asian, declined, or not specified

2.4 Discussion

This study revealed inconsistent patterns of cognitive screening across disciplines and postacute setting. Documentation of any cognitive screening or assessment differed based on admitting diagnosis, but there was no significant relationship with 30-day readmissions.

Passage of the Improving Medicare Post-Acute Care Transformation Act in 2014 facilitated heightened awareness and prioritization of data standardization in post-acute care, including uniform methods to assess cognition.^{3,108} Results of this study found inconsistent documentation of cognitive screening and assessment across therapy disciplines and post-acute settings. This could be in part due to differences in the electronic health record platform across post-acute care settings (e.g., no field for physical therapy to document cognitive screening in home health). Thus, it is unclear from these data if provider behaviors or documentation structure drove differences in cognitive screening. Findings support the need for standardized data elements for therapy providers across post-acute settings.⁵

The analysis revealed significantly higher odds of cognitive screening for patients with stroke compared to total hip or knee joint replacement, aligning with evidence that cognitive impairment remains a significant source of disability post stroke.¹⁰⁹ Yet, there were significantly lower odds of cognitive screening documentation for patients with pneumonia and urinary tract infection. One rationale for this difference may be that post-operative delirium or cognitive impairment is common for older adult patients post total hip or knee joint replacement.^{110,111} However, post hoc analyses revealed patients in this sample with total hip or knee joint replacement were younger with fewer comorbidities, shorter lengths of stay, and less use of ICU,

making them appear to have less risk of cognitive impairments.^{110,111} Given this finding, further investigation is warranted to understand the degree to which therapists screen for cognition based on diagnosis.

There were no significant differences in 30-day readmissions and documentation of cognitive screening or assessment. Given the hypothesized relationship between care processes and outcomes, further studies are warranted to examine relationships with other stakeholder prioritized outcomes.

The strength of this study is it is one of the first to capitalize on documentation data across post-acute settings to examine cognitive screening and assessment documentation. Yet, there are several limitations. First, the sample was predominantly white (91%) from one health system in one geographic region. Results may not generalize given that the population of Medicare beneficiaries self-identifies as 75% non-Hispanic White and 10% Black/African American.¹¹² Second, variables representing social determinants of health were measured at the post-acute site level by the zip code of the facility or office. This proxy variable may not truly represent the social determinants of health of patients in the sample.¹⁰⁵ Third, some variables had some cell sizes resulting in large bands around the confidence intervals, limiting precision of results. Fourth, acute care notes were not reviewed for pre-existing cognitive impairments. Finally, electronic health record data may not represent actual care delivery, as documentation patterns across clinicians may vary.¹¹³ However, the trend for providers to document consistently across discrete fields has implications for reimbursement and policy development.^{114,115} Accordingly, policy makers have prioritized data standardization across post-acute settings to drive care coordination and improve patient outcomes.¹⁰⁸

Future research could move beyond examining 30-day hospital readmissions to include stakeholder prioritized outcomes (e.g., functional improvement, successful community discharge) to determine which prioritized practices contribute to improved outcomes.^{114,115} To strengthen conclusions, future analyses could expand the sample to represent multiple health systems across geographic regions to improve generalizability. These analyses could be paired with qualitative work to understand how therapy providers make decisions and perceive the health record to drive practice patterns.⁶⁷ This could lead to enhanced understanding regarding how and why providers are engaging in cognitive screening and assessment, and the degree to which documentation platforms support consistent, uniform documentation across settings and disciplines.

2.5 Conclusion

Standardized assessment and documentation of cognitive impairments aligns with national post-acute policy priorities to promote improved care coordination and understanding of practices. Cognitive screening was inconsistently documented across therapy disciplines and post-acute settings, while standardized assessments were rarely documented. Patient diagnosis was significantly associated with documentation of cognitive screening and assessment. However, documentation of screening or assessment was not related to 30-day readmissions. Further research is warranted to understand barriers and facilitators of integrating and consistently documenting cognitive screening and assessment into practice to align with policy priorities and promote positive outcomes.

3.0 Exploring Therapists' Experiences Identifying Cognitive Impairments in Post-Acute Care

3.1 Introduction

The Improving Medicare Post-Acute Care Transformation Act of 2014 prioritized standardization of common data elements across post-acute care settings to promote care coordination and ultimately improve patient outcomes.^{5,108,116} Cognition is one prioritized data element and can be assessed by multiple care team members, including therapy providers.^{3,5,47,93}

Despite prioritization, preliminary data show therapy providers inconsistently document cognitive screening and assessments.⁹⁴ Thus, there is a need to understand the discrepancy between policy priorities and current practices from the perspective of therapy providers.

Qualitative methods enable holistic examination, which can lead to a greater understanding of provider behaviors, including cognitive screening, assessment and documentation.^{117,118} To inform efforts to improve care, this study explored current post-acute care therapy providers' perspectives and experiences identifying cognitive impairments. Findings highlighted provider experiences across post-acute care sites with respect to the (a) process of cognitive screening, assessment, and documentation and (b) factors influencing their approaches.

3.2 Methods

3.2.1 Design

The qualitative study was part of a larger sequential mixed methods design study

31

examining current practices of cognitive screening and assessment in post-acute care. Data from the quantitative aim of the study (Chapter 2) informed sampling and recruitment for the qualitative study.

The qualitative study used a multiple case study design to understand phenomena across contexts, which calls for maximum variation across organization contexts.¹¹⁸⁻¹²³ Best practice for this methodology guided the choice to recruit two sites from each post-acute setting. Within each setting, the study team recruited sites that varied in the patient populations served.

3.2.2 Conceptual Framework

Donabedian's healthcare quality framework and the Systems Engineering Initiative for Patient Safety guided the study. The frameworks conceptualize how processes of care, the healthcare context, and outcomes influence each other (Figure 2).^{73,75} Processes include actions taken by the provider, such as cognitive screening, assessment, documentation, and communication with other providers. The healthcare context includes patient characteristics, provider characteristics, technology and tools, organizational characteristics, and policy. Outcomes refer to patient outcomes in the study, such as care transitions and safe discharge.

3.2.3 Sampling and Recruitment

3.2.3.1 Post-Acute Care Sites

Purposive and maximum variation sampling were used to recruit six post-acute sites (n=2 per setting).^{75,124-126} The study team recruited sites within each setting that varied by (a) diagnosis and (b) racial representation of the aggregate patient population served.^{75,120-122,127,128} This decision was guided by literature suggesting that prevalence and severity of cognitive impairments vary by

clinical diagnosis and patient race.11-14,19-26

3.2.3.2 Rehabilitation Providers

Within each of the six sites, one physical therapist, one occupational therapist, and one speech-language pathologist were recruited. Eligible participants were therapy providers who (a) provided therapy within one of the six targeted sites at the time of the study, (b) reported at least six months of experience working with older adults at their site and (c) reported conducting evaluations as part of their job description. Existing networks between the study team and sites were leveraged to facilitate warm handoffs to ensure successful recruitment.

3.2.3.3 Stakeholder Advisory Committee

A four-member Stakeholder Advisory Committee provided feedback on data collection and analysis to promote relevance and generalizability of findings, as well as contribute to a shared understanding of research.^{84,85} The committee represented diverse perspectives across demographic characteristics (e.g., age, race, gender identity) and experiences with post-acute care. Specific roles included a health system administrator, frontline clinician, informal caregiver, and patient perspective. The committee provided feedback on the (a) development of the interview guide, (b) comprehensiveness of the initial qualitative codebook, and (c) triangulation of findings over the course of three synchronous meetings. Committee members were sent materials two weeks in advance to review for one hour of asynchronous time and then discussed findings as a group during the one-hour synchronous meeting. All four stakeholders were present at all meetings, which facilitated dynamic group discussions and building from each other's ideas. Stakeholders were compensated \$50/hour for a total of six hours.

3.2.4 Interview Guide Development

The Interview guides were developed using the study framework. The study team refined the wording of interview questions and probes based on study team feedback and the Stakeholder Advisory Committee.

3.2.5 Procedure for Participants

Study engagement included an (a) initial survey, (b) semi-structured interview, and (c) member-checking survey. The initial survey included demographic information and experience. Semi-structured interviews were used to gain an in-depth understanding of provider perspectives of identifying cognitive impairments.^{122,129-131} Initial themes and sub-themes were shared with participants asynchronously. Participants completed a 10-question open-ended Qualtrics survey to indicate their agreement or disagreement with themes, or add additional context.^{132,133} All responses were incorporated into data analysis.^{122,130}

3.2.6 Data Analysis

Three trained study team members engaged in independent coding and team discussion to draft the initial codebook. In line with best practice and building on previous experience, the study team used a combination of inductive and deductive coding.^{120,122,130,133,134} Deductive codes informed by the framework represented barriers, facilitators, and opportunities.¹³⁵ Examples of inductive codes included the intersection of organizational requirements (e.g., productivity) and patient needs as it related to identifying cognitive impairments. The codebook was iteratively refined through internal feedback from the study team and Stakeholder Advisory Committee. Once the codebook was finalized, all interviews were coded by two study team members, and discrepancies were resolved through asynchronous review and team meetings to achieve consensus

on all codes.^{136,137} Data were analyzed (a) within each case and (b) across cases using thematic analysis to explore similarities and differences across contexts and engage in a high level synthesis of themes.^{120,130}

3.2.7 Ethics and Rigor

3.2.7.1 Informed Consent and Compensation

The research study was exempt from written informed consent by the university institutional review board. Verbal informed consent was obtained from all study participants. The study team read all participant rights and approved information about the study prior to the interview process. Participants provided verbal consent prior to recording the interview. Stakeholders and participants earned \$50/hour for all study activities.

3.2.7.2 Trustworthiness

To ensure the trustworthiness of results, the study team engaged in reflexivity and triangulation.^{132,138} For example, the study team used data-memos to maintain a paper trail of reflections throughout coding interviews.^{135,139} Data triangulation occurred through (a) the member-checking session with participants and (b) feedback on initial themes from the Stakeholder Advisory Committee.^{132,138}

3.3 Results

Participants included occupational therapists (n=6), physical therapists (n=6), and speech language pathologists (n=6). Five of the six targeted sites had intended representation from each therapy discipline. Due to staffing shortages in skilled nursing, two additional sites were contacted to seek equal therapy representation across settings. Figure 3 illustrates providers from each site. Direct quotes in subsequent sections will refer to occupational therapists (OT), physical therapists (PT), and speech language pathologists (SLP) from inpatient rehabilitation facilities (IRF) 1 and 2, home health (HH) offices 1 and 2, and skilled nursing facilities (SNF) 1 through 4 (Figure 3).

		Patient populations served			
		Highest American	quartile representa	African tion	Highest quartile representation for primary diagnoses that are not stroke or total hip or knee joint replacement
etting	Inpatient rehabilitation		9 9 - 9 IRF1		9 9 - 9 IRF2
Post-Acute Care Setting	Home health	Ө Ө-Ө НН1			9 9-9 HH2
Post-A	Skilled nursing	8 SNF1	B SNF2	8 SNF3	9 6-0 SNF4

Figure 3: Sampling Frame

Participants were on average 39.7 (\pm 8.7) years old. The majority of participants selfidentified as White, non-Hispanic female (n=14). Participants had on average 14.7 (\pm 8.3) years of total clinical experience, ranging from three to 32 years, and an average of 7.6 (\pm 6.1) years of experience at their current setting (Table 8).

	Full sample (n=18)	Skilled nursing (n=6)	Inpatient rehabilitation (n=6)	Home health (n=6)
Age in years, M (SD)	39.7 (8.7)	40.5 (8.7)	37.5 (10.2)	41 (8.2)
Female, n (%)	14 (77.8)	5 (83.3)	5 (83.3)	4 (66.7)
Self-identified race, ethnicity, n (%)				
White, non-Hispanic	17 (94.4)	5 (83.3)	6 (100)	6 (100)
Other	1 (5.6)	1 (16.7)	0 (0)	0 (0)
Education				
Bachelor's	1 (5.6)	1 (16.7)	0 (0)	0 (0)
Masters	14 (77.8)	4 (66.7)	5 (83.3)	5 (83.3)
Clinical doctorate	3 (16.7)	1 (16.7)	1 (16.7)	1 (16.7)
Clinical experience in years, M (SD)				
Overall	14.7 (8.3)	16.2 (9.0)	10.9 (8.1)	8.1 (8.8)
At current site	7.6 (6.1)	7.2 (3.3)	17.1 (7.6)	7.7 (6.1)

Table 8: Participant Characteristics

All participants provided feedback on initial themes via the member-checking survey. 17 of 18 participants agreed or strongly agreed with all initial themes. All feedback was integrated into final results.

Six over-arching themes emerged from the interviews. (1) Therapists routinely conducted cognitive screening on initial evaluation through *task performance* and *informal observation*, prior to or in place of standardized assessments. (2) Documentation habits varied due to multiple conflicting goals and lack of guidelines. (3) Therapists' approach to cognitive screening and assessment was honed on the job through clinical experience and trial and error. (4) Patient diagnosis, emerging medical conditions, and goals most strongly influenced therapists' approach to cognitive screening and assessment. (5) Roles and responsibilities for conducting and communicating cognitive screening and assessment were implicit. (6) The end goal of cognitive screening and assessment was determining patient's degree of *safety* in their environment. Similarities and differences across post-acute care settings and disciplines are explored within each

theme. Figure 4 illustrates how themes connected to the sub-domains in the conceptual framework guiding the study.

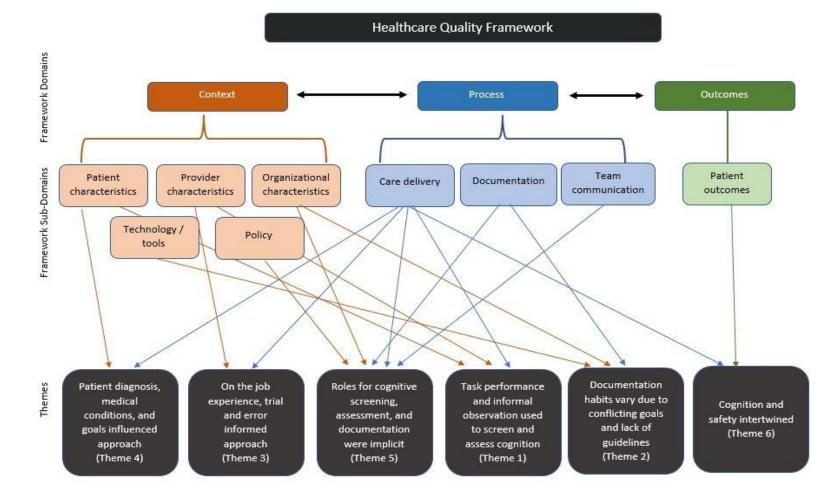


Figure 4: Relationship Between Conceptual Framework and Themes

3.3.1 THEME 1: Therapists routinely conducted cognitive screening on initial evaluation through *task performance* and *informal observation*, prior to or in place of standardized assessments.

Across settings, all participants relied on informal observation to gauge cognition and inform next steps. While therapists saw the value of standardized assessments, barriers to systematic and standardized implementation of these assessments included patient endurance, productivity, and time constraints.

Discipline specific patterns were evident. Occupational therapists frequently used activities of daily living or other functional assessments to initially determine the patient's level of cognition. Occasionally, they followed up with brief standardized cognitive assessments but reported time and patient endurance limited routine implementation. "Time constraints are a big deal...and the endurance of our patients might not be the best...sometimes there's other more important things to work on, like transfers and things like that, versus a standardized assessment" (OT in IRF1).

Physical therapists did not report conducting standardized cognitive assessments given this is not part of their role, but they frequently used orientation questions to gauge cognition. "I start with asking them all of the orientation questions....what is your name, where are you, and what's the name of this place" (PT in IRF2).

Speech language pathologists frequently started with informal observation in order to build rapport and guide assessment choice. Following the initial observation, they used formal assessments to identify specific cognitive deficits. However, these assessments were often done in an unstandardized manner to maintain patient rapport and stay within time constraints.

We are a little bit limited....with time constraints...So, I oftentimes will do like a BIMS... which is really just that quick snapshot of orientation...I think there are portions of the RIPA and RIPA-G that are helpful and useful...but for time constraint purposes, if you have somebody that is cognitively struggling, they feel put on the spot with all these questions... if they start failing at question three, and you still have 17, you're gonna lose them, the rapport that you've just built is gone. (SLP in SNF1)

See Table 9 for full a description of patterns across disciplines and settings.

	Occupational therapists	Physical therapists	Speech language pathologists
Inpatient Rehabilit ation	Focused on activities of daily living; conducted the Montreal Cognitive Assessment (MoCA) if any cognitive deficits were noted during task performance. Other assessments occasionally used were Performance Assessment of Self-Care Skills (PASS), Motor Free Visual Perception Test (MVPT), or Trails-Making Assessment.	Screened for orientation and safety through interview and observation.	Routinely used Brief Interview for Mental Status (BIMS), Montreal Cognitive Assessment (MoCA), St. Louis University Mental Status (SLUMS) for initial screen. Frequently followed up with Cognitive Linguistic Quick Test (CLQT), Rivermead assessment, or Assessment of Language- Related Functional Activities (ALFA) over multiple sessions depending on needs.
Skilled Nursing	Infrequently conducted standardized assessments, primarily the Montreal Cognitive Assessment (MoCA), but preferred using task performance to understand patient's functional cognition.	Routinely screened for orientation. Reviewed chart for specific results of speech language pathologist's assessments to help guide treatment.	Conducted St. Louis University Mental Status (SLUMS), Mini-Mental Status Exam (MMSE), and Brief Interview for Mental Status (BIMS) frequently. Longer assessments, including the Ross Information Processing Assessment (RIPA-G) and Western Aphasia Battery, were done in an unstandardized manner to maintain rapport with the patient and stay within time bounds.
Home Health	Focused on task performance in real- world environment. Inconsistently used standardized assessments, including Montreal Cognitive Assessment (MoCA), St. Louis University Mental Status (SLUMS), Mini-Mental Status Exam (MMSE). Coordinated with speech language pathologist to avoid duplication of services.	Screened for cognition every session through observation and interview. Considered cognition as it relates to orientation, safety, and carryover of learning.	Began with informal observation of everyday conversation and interviews with the patient and caregiver. When warranted used the St. Louis University Mental Status (SLUMS), Ross Information Processing Assessment (RIPA-G), and Boston Aphasia measure for more specific cognitive and language deficits.

Table 9: Practice Patterns Across Disciplines and Settings

3.3.2 THEME 2: Documentation habits varied based on multiple conflicting goals and lack of guidelines.

There were no overarching variance patterns across disciplines or sites. Rather, habits varied within and across individual providers based on the multiple conflicting goals of documentation. When the goal of documentation was to guide evaluation approach, therapists perceived the current electronic documentation platform to align with their approach. Within inpatient rehabilitation and skilled nursing, the platform updated in the last two years and was described as "streamlined and straightforward" (OT in IRF2), "perfect the way it is" (PT in SNF4), and "vastly improved, compared to what it was before" (SLP in IRF1). Because of the recent updates, most therapists (n=16) did not perceive the platform structure to strongly influence their approach to cognitive screening and assessment.

However, therapists commented in the member-checking survey that the platform structure for cognition was still limited with high variation across providers, which challenged clear communication with team members. "It's not a topic that is very often in the forefront of discussions or audited for consistency and accuracy. There is a lot of room for individual preference for documenting cognition" (PT in IRF1). While narrative text allowed for providers to use their best judgment in what to report to the team, it made chart review and team communication more cumbersome. "A free text box is great, but I think it also allows for a lot of deviation off the path of what's intended" (PT in HH1).

Finally, therapists discussed the need to document cognitive deficits to ensure compliance and reimbursement from insurance companies. "The importance is to relay [cognitive deficits] to insurance companies and...to watch out for certain safety issues" (OT in SNF2).

3.3.3 THEME 3: Therapists' approach to cognitive screening and assessment was honed on the job through clinical experience and trial and error.

Across settings and disciplines, therapists reported they learned about their *role* in identifying and treating cognitive impairments in school. To successfully implement cognitive screening and assessment approaches, job experiences were critical. "In school, you learn about how to evaluate the orientation questions and safety in general. But...as I became a more experienced clinician, you learn more questions to ask about safety in the home and what they need to do to safely get home" (PT in SNF3). Trial and error was fundamental to the process of learning the best approaches. "There's definitely a large trial and error because there's so many factors that come into play...you have to being able to think on the fly and change what you're doing" (SLP in IRF2).

3.3.4 THEME 4: Patient diagnosis, emerging medical conditions, and goals most strongly influenced therapists' approach to cognitive screening and assessment.

Across settings, stroke, TBI, and dementia were diagnoses therapists looked out for in their chart review. "It first starts...getting their past medical history and seeing if they have any diagnosis of Alzheimer's, dementia or any cognitive issues" (PT in SNF4). Speech language pathologists also discussed reviewing the chart in depth for diagnostic details, as different brain lesions for stroke and traumatic brain injury (TBI) correspond to specific expected deficits. "For me, it's all about placement within the brain" affected by the TBI or stroke (SLP in HH2).

In addition to admitting diagnosis, urinary tract infection and delirium were the two biggest changes in medical history to be tracked across post-acute care settings. "If anybody spent time and dealt with delirium...I go in suspecting that there could be deficits" (PT in IRF1). Individualized patient goals, including cognitive and other goals, were also taken into consideration as therapists decided their approach to screening and assessment. "Even if every patient I see has a stroke are all different, they all have different symptoms, they all have different needs levels of impairment. So, I do it on an individual basis" (SLP in IRF2). Age, function, social support, education, language, past living environment were inconsistently considered across settings and disciplines at it related to cognitive screening and assessment.

3.3.5 THEME 5: Roles and responsibilities for conducting and communicating cognitive screening and assessment were implicit.

All participants reported being implicitly responsible for routine screening to ensure safety, while speech language pathologists had the most responsibility for identifying specific deficits. "Every discipline is 100% responsible for it, but as far as who might go into the most depth, with their documentation, and standardized tests and reports, I would say the speech therapist" (PT in HH2). Occupational therapists systematically considered cognition in inpatient rehabilitation and skilled nursing, though there was evidence of siloed roles in home health. "I don't do very in-depth cognitive testing, because the speech therapist typically does the cognitive assessments and sets goals and works with cognition. So, I defer to her so there's not an overlap of service being provided" (OT in HH1). Speech language pathologists across settings confirmed they are the cognition expert. "Due to my training...I can make the better connection between communication and cognition and how it influences their daily life" (SLP in SNF4).

Therapists worked as a team to communicate patients' cognitive status regularly and informally. While the COVID-19 pandemic challenged the ability to informally discuss patients

on a daily basis in the same space, therapists adapted. "The PT might call me or the OT and say, 'oh, I just evaluated this person that you're going to be getting on your schedule. This is what I noticed about their cognition" (SLP in HH1). Despite the close communication and working relationships, there was still a desire for greater understanding of how providers come to the conclusions they do.

One thing that I think would be really beneficial is for speech therapy and occupational therapy to know a little bit better each other's understanding of cognition and how we each individually assess cognition and interpret it, because I don't know what OTs do in school... I have a general idea, but I don't know what they understand about cognition versus what I am understand...I think having a bridge of that understanding would be very helpful to me and to our whole team. (SLP in IRF1)

3.3.6 THEME 6: The end goal of cognitive screening and assessment was determining patient's degree of *safety* in their environment.

Across settings, cognition and safety were intertwined. Therapists across disciplines described cognition as central for patients to carry out daily tasks "accurately and safely without putting themselves in any kind of safety or jeopardy" (OT in HH2). The synergistic nature of cognition and safety were also considered during discharge planning. "Cognition really is taking a look at how a person is able to keep themselves safe in their current and planned discharge environment" (SLP in SNF1).

3.4 Discussion

This qualitative study explored therapy providers experiences and influences of cognitive screening, assessment, and documentation across settings. Two key findings were that (a) providers preferred informal methods of cognitive screening to maintain rapport with patients and stay within productivity bounds and (b) habits for documenting cognitive screening and assessment varied. These findings offer possible explanation for the discrepancy between policy prioritization and actual practices of routine documentation of cognitive screening.

Indeed, providers in this study found value in standardized assessments and specifically appreciated assessments with a functional component. Yet, occupational therapists and speech language pathologists discussed that informally engaging in everyday conversation or tasks was more useful initially for maintaining rapport with the patient and gaining a true sense of their abilities. This finding is consistent with international survey studies showing therapists prefer informal observation over standardized assessment.^{50,51} However, it conflicts with studies prioritizing use of standardized assessments to identify subtle cognitive impairments that may not otherwise be observed.^{39,140} Rehabilitation researchers have created and refined task-based functional cognition assessments that use everyday tasks and can identify subtle cognitive impairments.^{3,22,141-144} Including current providers in the development and implementation of standardized functional cognition assessments could lead to enhanced clinical relevance of uptake of these assessments.⁸³

Along with the perception of assessments detracting from patient rapport, time constraints was an additional barrier to consistent delivery of standardized assessments. As policy continues to evolve towards value-based care over volume, healthcare leadership and therapy providers have

an opportunity to integrate high quality care practices, including implementing systematic functional cognition assessments into the care plan.⁴

In addition to consistent delivery of standardized cognitive assessment, documentation of cognitive screening and assessment would benefit from standardization. Research has found that failure to document cognitive impairments is associated with greater risk of readmissions.³⁹ The electronic health record was expected to make clinical practices more efficient and effective by providing the opportunity to document on standard items and coordinate across settings.^{145,146} However, this study demonstrated how the electronic health record platforms varied across sites, even within the same health system. Further, provider interaction with those platforms added another level of variation. All providers in the study described documenting their approach to cognitive screening and assessment, but the location and content of their documentation were inconsistent. When applying solutions to standard documentation, is critical to address both electronic health record platforms and provider documentation practices. Information systems could be streamlined to reduce variance in behavior caused by competing priorities for documentation, which threatens data standardization within and across settings. Engaging clinicians in the development and refinement of basic electronic health record structures is critical for ensuring clinical utility, which can lead to standard reporting practices.¹⁴⁷

There are several limitations to the study. First, while there was an effort to gain variation across organizational contexts, all post-acute sites were within one health system. This may limit the generalizability of results across geographic regions.¹²² Second, the study did not include a measure of implicit bias. Over 94% of the sample self-identified as non-Hispanic White (n=17), which means any provider biases were not reflected in the themes.¹⁴⁸ To address provider characteristics as it relates to health equity, studies could explore measures of provider bias and

how to promote cultural humility.¹⁴⁹ These could inform efforts to educate providers on the benefit of taking increased care in screening and assessing cognition for vulnerable patient populations, in a manner that is culturally sensitive and patient-centered.^{150,151} In summary, given the known racial and ethnic disparities in prevalence of cognitive impairments and implicit biases present for healthcare providers, future studies would benefit from samples that represent patients and providers identifying as members of racial or ethnic minoritized populations.^{148,152}

3.5 Conclusion

Therapy providers across post-acute settings routinely screened for cognition, and speech language pathology frequently performed standardized cognitive assessments. However, documentation of these practices varied across settings and disciplines. Future work can build from these findings to explore how to improve documentation platforms, guide increased uptake of standardized cognitive assessments, and enhance standard documentation of these assessments across settings.

4.0 Examining Similarities and Differences Between Documentation and Therapist Perspectives of Identifying Cognitive Impairments in Post-Acute Care

4.1 Introduction

The prevalence of older adults with cognitive impairments receiving post-acute care is estimated to be thirty to sixty percent of the patient population.^{11,13,14,17,18,38} Cognitive impairments are associated with poor outcomes for these older adults, including increased falls and failed care transitions.^{38,87} Addressing these impairments during the post-acute care stay can lead to improved outcomes.¹¹

Therapy providers, including occupational therapy, physical therapy, and speech language pathology can address impairments during the post-acute stay to promote a safe and effective discharge.⁹² Impairments must first be identified through cognitive screening and assessment to inform the plan of care and discharge disposition.³ Indeed, identification of cognitive impairments is prioritized by stakeholders and health system leaders as a way to improve care coordination and outcomes.^{3,5,144} However, current therapy practices of identifying cognitive impairments is unknown.

Mixed methods provides an opportunity to gain a holistic understanding of current practices by leveraging insights gained from quantitative and qualitative data.⁷⁰⁻⁷² To comprehensively understand current practices of identifying cognitive impairments, this study synthesized quantitative and qualitative findings on the process and influences of cognitive screening and assessment. Findings identified similarities and differences of electronic health record documentation data and provider reports of their approaches and influences to identifying

cognitive impairments. Results provide a foundation for quality improvement efforts at systematically addressing cognitive impairments for older adults in post-acute care.⁷⁰⁻⁷²

4.2 Methods

4.2.1 Conceptual Framework

The Donabedian healthcare quality framework and Systems Engineering for Patient Safety framework guided the research question and approach to data analysis by examining the relationships between the healthcare context, process, and outcomes, which are referred to as the meta-inference domains in this study (Figure 1).^{73,75} Quantitative and qualitative findings were analyzed according to the actions providers took around cognitive screening, assessment, and documentation, corresponding to *process* in the framework. The degree to which the *healthcare context* - including patient, provider, technology, organizational, and policy characteristics – influenced processes of care was explored. Finally, the relationship between process and patient *outcomes* was examined.

4.2.2 Design

Sequential mixed method design was used to holistically understand current practices.⁷¹ The principal method was the qualitative data collection and analysis, while the complementary method was quantitative data collection and analysis.^{71,153} Figure 5 shows the sequential process of collecting, analyzing, and integrating both quantitative and qualitative data.

Phase	Procedure	Product
Quantitative data collection	 Medicare claims data from one health system Electronic health record (EHR) data from post-acute care sites (n=34) 	• Raw data
+	38	ì
Quantitative data analysis	 Creation of cohort based on inclusion criteria Descriptive analysis Logistic regression Hierarchical liner modeling 	 Cohort (n=2,535) Descriptive statistics Parameter estimates, standard errors, odds ratios, 95% confidence intervals
Quantitative data informs qualitative sampling frame	 Purposively sampling cases by: Site variation according to PAC settings and patient populations served Provider variation within each site with representation from each therapy discipline 	 PAC site cases (n=6) Representation from one occupational, physical, and speech therapist per site
t l	20 2025 22 3	
QUALITATIVE data collection	 Stakeholder Advisory Committee meetings (n=3) Semi-structured interviews with 18 participants Follow-up member checking survey with 18 participants 	 Stakeholder feedback on data collection and analysis (e.g., interview guide, codebook, preliminary themes) Text data (i.e., interview transcripts, follow-up surveys)
1	52	1.
QUALITATIVE data analysis	 Codebook development Iterative coding as a team Thematic analysis Within and cross case theme development Theme categorization 	 Codebook Codes and themes Preliminary themes Emerging themes Themes categorized by meta- inference domains
1		increace domains
Integration of quantitative and qualitative results	 Merging of quantitative and qualitative data according to conceptual framework Interpretation of similarities 	 Joint display Meta-inference synthesis

Figure 5: Sequential Mixed Methods Design

4.2.3 Participants and procedures

4.2.3.1 Data Collection

Quantitative. Data collection procedures are described in Chapter 2. Briefly, Medicare claims data and corresponding electronic health record data were collected from August 31, 2016 to October 31, 2018 within one health system. Claims data included any admissions to one of 13 hospitals, and electronic health record data included one of 34 post-acute care sites across inpatient rehabilitation (n=14 facilities), home health (n=12 agency offices), and skilled nursing (n=9 facilities). In addition, public data from the U.S. Census Bureau from 2017 were merged with these data according to the site location zip code for social determinants of health variables. The study sample included older adults admitted to the hospital between October 1, 2016 and October 1, 2018 for one of the top ten Centers for Medicare and Medicaid Services diagnoses that use postacute care, who subsequently were discharged to inpatient rehabilitation, skilled nursing, or home health. Only the first qualifying index event hospitalization was included for the study sample. The primary variable of interest was therapist documentation of cognitive screening and assessment. This variable was operationalized as any documentation of cognition using discrete cognitive behavioral fields (e.g., problem solving, memory), or documentation of completion of common standardized assessments in narrative cognition comment fields (e.g., MoCA completed).

Qualitative. Full details of data collection are described in Chapter 3. A multiple case study design was used to understand the processes and influences of cognitive screening and assessment across varying organizational contexts. The study team used quantitative data to target post-acute sites that differed with respect to post-acute setting and patient populations served. In total, two sites per post-acute setting were targeted that varied by the aggregate patient populations served according to race and diagnosis. Within each site, one therapist from each therapy discipline was

recruited, including occupational therapy, physical therapy, and speech language pathology. Semistructured interviews with 18 therapy providers equally distributed across post-acute settings and therapy disciplines were conducted.

4.2.3.2 Data Analysis

Quantitative. Three analyses were conducted corresponding to the study framework representing processes of care, context, and outcomes. First, descriptive analyses of cognitive screening and assessment were stratified by therapy discipline and post-acute setting to understand processes of care (Table 2). Next, logistic regression was used to understand the relationship between contextual variables (e.g., patient factors, organizational characteristics) and documentation of cognitive screening or assessment (Table 3). Finally, hierarchical linear modeling was used to understand the relationship between any documentation of cognitive screening and assessment and 30-day readmissions, corresponding to outcomes in the framework (Table 4).

Qualitative. Inductive and deductive coding were applied by three study team members to inform a codebook, which was vetted by mentors and the Stakeholder Advisory Committee. Once the codebook was finalized, all interviews were coded by two study team members and discrepancies resolved through team consensus. Thematic, within case, and cross case analysis were conducted to understand similarities and differences of the process and influences of cognitive screening and assessment across therapy disciplines and post-acute care settings. Emergent themes were developed and discussed in Chapter 3. For the purposes of data integration, the study team re-categorized themes according to the meta-inference domains in the conceptual framework. Themes are presented according to process, context, and outcomes.⁷⁰

Synthesis. Quantitative and qualitative data were merged together according to metainference domains of the study framework for *process, context*, and *outcomes*. Using work by Kinney et al. (2022), the study team created joint display tables according to the meta-inference domains.¹⁵⁴ The first author subsequently drew interpretations based on the merged quantitative or qualitative data. The interpretations, or meta-inference syntheses, were categorized as *confirmation, conflicting information*, or *emergent information*.¹⁵⁴

Confirmation was indicated when the quantitative and qualitative data aligned. *Conflicting information* represented opposing interpretations from the two data types. *Emergent information* referred to when qualitative data provided information outside the scope of quantitative data. Meta-inference syntheses are presented in the joint displays and narrative form according to the meta-inference domains of process, context, and outcomes.

4.3 Results

Quantitative data included a patient cohort of 2,535 patients admitted to inpatient rehabilitation (n=235), skilled nursing (n=574), and home health (n=1726) after acute index hospitalization. The qualitative interviews included occupational therapists (n=6), physical therapists (n=6), and speech language pathologists (n=6) evenly distributed across aforementioned post-acute settings. Qualitative themes categorized by meta-inference domains are presented in Table 10. The synthesis of quantitative and qualitative data produced meta-inferences for each domain of the framework. Joint displays are provided for the meta-inference domains of process (Table 11), context (Table 12), and outcomes (Table 13).

Table 10: Qualitative Themes

Meta- Inference Domain	Qualitative Theme	Qualitative Theme Description
Process		
Processes of care – actions taken by providers	Variances of cognitive screening and documentation by post-acute setting and discipline	 Within SNF, OT used task performance to understand patient's functional cognition and documented in cognitive behavioral discrete fields and in activities of daily living performance notes. PT routinely screened for orientation through interview and reviewed chart for specific results of SLP assessments to help guide treatment. SLP initiated care with informal conversation to build rapport. PT and SLP documented screening using cognitive behavioral discrete fields. Within IRF, OT focused on activities of daily living tasks to screen for cognition and documented using discrete cognitive behavioral fields and in activities of daily living performance notes. PT screened for orientation and safety awareness through interview and observation, documented in discrete cognitive behavior fields. SLP routinely used the BIMS, MoCA, and SLUMS for initial screening, and documented in "outcomes" tab and narrative text. Within HH, OT focused on task performance in real-world environment and frequently documented screening in discrete cognitive behavioral fields. PT screened for cognition every session through observation and interview, and considered cognition as it relates to orientation, safety, and carryover of learning. PT did not have a specific place to document cognition so uses narrative text. SLP began with informal observation of everyday conversation and interviewed the patient and caregiver. SLP documented using cognitive behavioral fields.
	Variances of standardized cognitive assessment and documentation	Within SNF, OT infrequently conducted standardized assessments, but productivity and patient endurance limited systematic implementation. OT documented findings using narrative text. PT did not perform standardized assessments. SLP conducted SLUMS, MMSE, BIMS frequently. Longer assessments (RIPA-G) were done in an
	by post-acute setting and discipline	unstandardized manner to maintain rapport with the patient and stay within time bounds. SLP documented using narrative text to interpret scores and communicate findings with team members.

		Within IRF, OT conducted the MoCA if any cognitive deficits were noted in functional task performance, and occasionally used PASS, MVPT, Trails. OT documented assessments in specific "outcomes" tab that was added to electronic health record within last two years. PT did not perform standardized assessments. Depending on screening results, SLP followed up with CLQT, Rivermead, or ALPHA over multiple sessions depending on patient endurance to perform assessments. SLP documented in specific "outcomes" tab, as well as in narrative form to interpret assessments for benefit of other team members. PT and OT both reported relying on SLP specific assessment results to help guide their treatment.
		Within HH, OT inconsistently used standardized assessments, including MoCA, SLUMS, MMSE, coordinated with SLP to avoid duplication of services, documented using narrative text to interpret scores. PT did not perform standardized assessments. SLP routinely performed SLUMS, RIPA-G, or Boston Aphasia measure, and preferred to document assessment findings using free text to communicate nuances with team.
Healthcare Con	text	
	Diagnosis	Therapists discussed that admitting diagnoses of stroke and traumatic brain injury and a history of dementia resulted in automatic cognitive screening.
Patient Characteristics	Emerging medical conditions	Therapists looked out for emerging medical conditions, such as urinary tract infection and delirium. They also looked into the chart to see if the patient had an extended stay on the intensive care unit.
	Socio-demographic characteristics	Age, function, social support, education, language, past living environment were inconsistently considered across settings and disciplines at it relates to cognitive screening and assessment. Therapists, especially in HH, strongly considered the availability of caregivers as it related to conducting in-depth cognitive screening and assessment.
Provider Characteristics	Experience	Therapists described learning and refining their approach to cognitive screening and assessment on the job. Trial and error, observing other colleagues, and learning from fieldwork students were the primary drivers of their approach to cognitive screening and assessment.

Technology and tools	Electronic health record	Most therapists did not perceive the documentation structure to influence their approach, and many felt the structure was aligned with their processes. They documented the same information in multiple places to ensure compliance. However, personal preference and autonomy in the electronic health record platform made chart review more cumbersome.
	Resources	Therapists perceived they have sufficient physical resources to engage in standardized assessments, while time was the biggest barrier.
Organizational characteristics	Culture and expectations	All therapists reported having a responsibility to screen for cognition, with SLP had the most formal role. Expectations for cognitive screening, assessment, and documentation were implicit. SLP in IRF desired to have a greater understanding of OT training and process for cognitive screening and assessment.
Policy	Influence of national policy	Therapists did not perceive national policy to influence their approach, considering any requirements put forth by recent policies were already incorporated into the care they provided.
Outcomes		
Patient outcomes	Discharge disposition and planning	Therapists considered cognitive status in their discharge disposition recommendations and planning to promote a successful discharge home. Particularly in skilled nursing facilities, therapists performed standardized cognitive assessments to justify their recommendations to colleagues and family members if they did not feel discharge home was safe or appropriate.

ALFA = Assessment of Language-Related Functional Activities; BIMS = Brief Interview for Mental Status; CLQT = Cognitive Linguistic Quick Test; HH = home health; IRF = inpatient rehabilitation facility; MMSE = Mini-Mental Status Exam; MoCA= Montreal Cognitive Assessment; MVPT = Motor Free Visual Perception Test; OT = occupational therapy; PASS = Performance Assessment of Self-Care Skills; PT = physical therapy; RIPA-G = Ross Information Processing Assessment; SLP = speech language pathology; SLUMS = St. Louis University Mental Status; SNF = skilled nursing facility

4.3.1 Process (Table 11)

Confirmation. Documentation data revealed variation in cognitive screening documentation across therapy disciplines and settings. Qualitative interviews aligned with this finding through exploring that all therapy disciplines routinely screened for cognition though inconsistently documented it. For example, some therapy providers relied on narrative text to document findings, while others used discrete cognitive behavioral fields. Thus, the variation in documentation data aligns with qualitative data that documentation patterns around cognitive screening varied.

Conflicting information. Documentation data found limited evidence of standardized assessments in the cognitive comment location. Specifically, the data showed no evidence of standardized assessments by any therapy provider in inpatient rehabilitation and very limited evidence in skilled nursing and home health, which was exclusive to speech language pathology. However, qualitative interviews revealed standardized cognitive assessments were frequently conducted by occupational therapy and routinely conducted by speech language pathology across settings. Further, therapists in inpatient rehabilitation and skilled nursing reported documenting standardized assessments in a designated field. However, these fields were reportedly updated in the electronic medical record platform after the time of the data pull for the quantitative study.

Emergent information. There was no evidence of cognitive screening for physical therapy in home health, as they did not have designated cognitive behavioral discrete fields available to document. Qualitative interviews reveal physical therapists consistently screened for cognition and documented findings using narrative text.

Meta-	Qualitative	Quantitative Data				
Interence	Theme	Variable	IRF	SNF	НН	Meta-Inference Synthesis
Processes of care – actions taken by providers	Variances of cognitive screening and documentat ion by post- acute setting and discipline Variances of standardize d cognitive assessment and documentat ion by post- acute setting and discipline	Cognitive screening, n (%)* OT PT SLP Cognitive assessment, any discipline, n	174 (30.3) 200 (34.8) 390 (100) 0	187 (84.6) 78 (35.6) 56 (53.3) 5 ^b	311 (71.8) 0 (0.0) ^a 42 (65.6) 24 ^c	 <i>Confirmation</i>: Documentation data revealed therapy disciplines across settings, with the exception of physical therapy in home health, documented cognitive screening for roughly a third to all of their patients. Qualitative interviews confirmed the varying documentation patterns across disciplines and settings. <i>Emergent information</i>: Physical therapy had no place to document cognitive screening in home health, but qualitative interviews revealed they routinely screen for cognition. <i>Conflicting information</i>: There was no evidence of documentation of standardized assessments for occupational therapy and limited evidence for speech language pathology in skilled nursing and home health, but qualitative interviews revealed occupational therapists and speech language pathologists conduct standardized assessments. They documented these assessments either in designated fields or narrative text to interpret scores for team members. <i>Emergent information</i>: There was no
						evidence of standardized assessments in

Table 11: Joint Display for the Process of Care

	inpatient rehabilitation, but qualitative interviews revealed the electronic health record platform was updated after the data
	pull for the study with a specific outcomes tab, which occupational therapy and speech
	language pathology frequently used.

All quantitative results are from a descriptive analysis. *Percentage of patients is based on the denominator of the number of patients receiving that therapy discipline. ^aPhysical therapy did not have available discrete fields in home health to document cognitive screening ^bindicates documentation of the Global Deterioration Scale, documented by speech language pathology only ^cindicates documentation of the St. Louis University of Mental Status assessment, documented by speech language pathology only

4.3.2 Context (Table 12)

Confirmation: Logistic regression from the quantitative data found patients with stroke had a significantly higher likelihood of documentation of cognitive screening. Qualitative interview data also confirmed stroke as the admitting diagnosis automatically signaled for therapists to screen for cognition.

The logistic regression did not find any significant relationships between age, sex, and race with documentation of cognitive screening. Similarly, in the qualitative interviews, therapists inconsistently reported that socio-demographic characteristics influenced their approach to cognitive screening.

Finally, the logistic regression found a significantly higher likelihood of documentation of cognitive screening with each additional discipline. Qualitative interviews showed all therapy disciplines were responsible for cognitive screening, and they communicated regularly about patients. As more disciplines are working with a patient, therapists have more opportunity to work as a team to identify and address cognitive deficits.

Conflicting information: Logistic regression found patients with total hip or knee joint replacement had a significantly higher likelihood of documentation of cognitive screening compared to patients with urinary tract infection and pneumonia. However, qualitative interviews found urinary tract infection, as well as delirium, commonly resulted in increased attention to a patient's cognitive status.

Emergent information: Information about caregiver and social supports and therapist years of experience implicit therapist roles was not available in the documentation data. Qualitative interviews revealed both factors were influential to their approach to cognitive screening and

63

assessment. Therapists expressed that while they learned about their role in cognition in school, on the job exposure was necessary to refine their approach.

There was no quantitative data surrounding the acceptability and use of the electronic health record platform, resources available, the organizational culture, or the role of policy in therapist approach to cognitive screening and assessment. Qualitative interviews provided emergent information about how conflicting goals of electronic health record documentation-which include guiding therapist actions, communicating with the team, and ensuring compliance - created variation in therapists' documentation. Further, lack of time due to competing priorities and poor patient endurance limited their ability to conduct standardized assessments as frequently as desired. Regarding organizational culture, qualitative interviews revealed roles were implicit and therapists routinely communicated through informal methods about patient status. Yet, there still was confusion about discipline-specific expertise which may have exacerbated siloed approaches to care delivery. Finally, qualitative data revealed therapists did not perceive policy to influence their actions, as they addressed cognition more in-depth than what policy requires.

Meta-Inference	Qualitative Theme	Quantitative Data				
Domain		Logistic regression	Odds Ratio	95% CI	Meta-Inference Synthesis	
Patient Characteristics	Diagnosis and emerging medical conditions	Stroke Heart failure Septicemia Pneumonia Hip or femur Renal failure Kidney, UTI COPD Cellulitis THA/TKA	2.07* 0.86 0.64 0.53* 0.85 0.91 0.52* 1.39 1.12 RG	1.13, 3.82 0.48, 1.53 0.34, 1.20 0.27, 0.999 0.49, 1.49 0.47, 1.77 0.28, 0.97 0.67, 2.88 0.40, 3.01	 <i>Confirmation:</i> Stroke was significantly associated with increased likelihood of documentation of cognitive screening. Qualitative interview data also confirmed stroke as the admitting diagnosis automatically signaled for therapist to screen for cognition. <i>Conflicting information:</i> Total hip or knee joint replacement had a significantly higher likelihood of documentation of cognitive screening compared to urinary tract infection and pneumonia, yet qualitative interview data revealed that therapists frequently screened for cognition when a urinary tract 	
	Socio- demographic characteristics	Age Sex Race African American Other White	0.99 1.13 1.51 0.98 RG	0.98, 1.01 0.82, 1.56 0.80, 2.83 0.28, 3.50	infection was present.Confirmation: Age, sex, and race were not associated with documentation of cognitive screening. In the qualitative interviews, socio-demographic characteristics inconsistently influenced approach to cognitive screening.Emergent information:Information about caregiver and social supports was not available in the documentation data. Therapists reported in interviews that this was an important factor in their approach to cognitive screening and assessment.	

Table 12: Joint Display for Context

Provider Characteristics	Experience	n/a			<i>Emergent information:</i> While the documentation data did not include years of experience, therapists expressed on the job exposure was necessary to refine their approach to cognitive screening and assessment.
Technology and tools	Electronic health record Resources	n/a			<i>Emergent information:</i> Qualitative interviews revealed barriers to systematic implementation and documentation of cognitive screening and assessment, including conflicting goals of the electronic health record, time, and patient endurance.
Organizational characteristics	Culture and expectations	Number of therapy disciplines 0 1 2 3	0.002*** <.001*** 0.09*** RG	<.001, 0.02 <.001,<.001 0.06, 0.15	<i>Confirmation:</i> Data showed that there was a significantly higher likelihood of documentation of cognitive screening with each additional discipline. Qualitative interviews showed how therapists routinely communicated and collaborated about safety needs, including cognition. <i>Emergent information:</i> Qualitative interviews revealed interdisciplinary approaches to care delivery.
Policy	Influence of national policy	n/a			<i>Emergent information:</i> Qualitative data revealed therapists did not perceive policy to influence their actions.

Logistic regression controlled for patient age, sex, race, admission diagnosis, length of acute hospital stay, Elixhauser comorbidity score, intensive care utilization, number of therapy disciplines received during post-acute stay, post-acute setting type, and average income and education level of the community where the post-acute care site was located.

p<.05; p<.001; CI = confidence interval, HH = home health, IRF = inpatient rehabilitation facility, OT = occupational therapy, PT = physical therapy, RG = reference group, SNF = skilled nursing facility, SLP = speech language pathology, THA = total hip arthroplasty, TKA = total knee arthroplasty

4.3.3 Outcomes (Table 13)

Conflicting information: Hierarchical linear modeling did not find a significant relationship between documentation of cognitive screening by any therapy discipline and 30-day patient readmissions. However, qualitative interviews revealed therapists across settings and therapy disciplines all consider cognition as a key aspect of their discharge plan of care and discharge recommendations. Therapists discussed how cognitive impairments prompted (a) caregiver training in home health, (b) tailored education and intervention approaches in home health and inpatient rehabilitation to promote safe discharge, (c) delivery of standardized assessments in skilled nursing to justify discharge disposition, and (d) recommendations for discharge disposition that take into account cognitive status. These themes suggest cognitive screening and assessment by therapy providers in post-acute care all have the goal of promoting a safe and effective discharge, which includes getting home and staying home.

Meta-	Qualitative	Quan	titative Da			
Inference Domain	Theme	Variable Odds Ratio		95% CI	Meta-Inference Synthesis	
Outcomes	Discharge disposition and planning	Relationship between any documentation of cognitive screening by any discipline with 30-day readmissions*	0.81	0.53, 1.28	<i>Conflicting information:</i> Quantitative data did not find a significant relationship between documentation of cognitive screening or assessment by any discipline with 30-day readmissions. However, qualitative interviews found therapists strongly considered cognition as it related to creating a safe discharge plan and recommendations.	

Table 13: Joint Display for Outcomes

*Hierarchical linear model controlled for patient age, sex, race, admission diagnosis, length of acute hospital stay, Elixhauser comorbidity score, intensive care utilization, number of therapy disciplines received during post-acute stay, post-acute setting type, and average income and education level of the community where the post-acute care site was located.

4.4 Discussion

The study merged quantitative and qualitative data to create a holistic understanding of the cognitive screening and assessment by therapy providers in post-acute care according to process, context, and outcomes. This most important finding of this study was misalignment between clinical documentation and provider reports of conducting standardized cognitive assessments. There was no evidence of documentation of standardized assessment in the electronic health record by occupational therapy and limited evidence for speech language pathology. Yet, qualitative interviews revealed occupational therapists occasionally conducted standardized cognitive assessments. This

misalignment appeared to be due to the structure of the electronic health record, organizational guidelines or lack thereof, and personal preferences and habits of documentation from each provider.

Misalignment due to the structure of the electronic health record platform aligns with literature that has found substantial variation and complexity in electronic health record platforms across settings.^{147,155} A variety of stakeholder groups have interest in using electronic health record data for different purposes, which appears to further drive variation.¹⁴⁷ Examples include researchers capitalizing on electronic health record data for observational studies or clinical trials, policy makers using data to drive future policy decisions, administrators using data to drive staffing and financing decisions, and payers using data to determine reimbursement.^{147,155-158} The priorities of all these stakeholder groups can impact the specific electronic health record platform adopted by a healthcare system or organization.¹⁵⁵

Further, organizational guidelines for how and where to document cognition were unclear in the study. This is consistent with literature that showing explicit and implicit organizational expectations for how providers should engage with the electronic health record platform differ.¹⁵⁵ Indeed, because of the significant variation in post-acute settings due to lack of standard documentation system, the Centers for Medicare and Medicaid Services has prioritized standardizing common data elements across post-acute settings.⁵

This study found therapists reported multiple purposes of the documentation data. The varied and conflicting goals for therapy providers included guiding therapist approach, communicating with the care team, and compliance. These conflicting goals may have produced different documentation habits. For example, therapists routinely discussed the need to use narrative text to interpret and clearly communicate findings of standardized assessments with the

69

broader team. This conflicts with documenting in designated fields that can be used for clinical research or by policymakers to determine future policies.¹⁴⁷ Findings suggest post-acute care would benefit from engaged research with multiple stakeholders to design documentation platforms that meet priorities of key stakeholder groups without placing undue burden on the provider.¹⁴⁷

Limitations to the study include that the electronic health record data were sourced from 2016 to 2018, while the qualitative interviews were conducted in 2022. Providers discussed changes to the electronic health record made after the data pull, which challenged the ability to do a complete merge of the two data sources. Additionally, the patient sampling in the quantitative study and provider sample in the qualitative study identified as over 90% White, which limits generalizability of findings to minoritized populations. In summary, future studies should include patients and providers identifying as members of racial or ethnic minoritized populations given the disparities in prevalence of cognitive impairments and implicit biases of healthcare providers.^{148,152} The dependent variable of 30-day readmissions was limited to one health system. Thus, the conflicting information between provider reports and quantitative analyses revealing no significant relationship between identification of cognitive screening or assessment with 30-day readmissions may be due to data limitations.

4.5 Conclusion and Future Directions

There was misalignment between clinical documentation and provider reports of their approach to cognitive screening and assessment. All therapy providers reported consistently screening for cognitive impairments, though it was inconsistently documented in the electronic health record due to conflicting goals of documentation. Larger scale studies with greater variation in patient populations and organizational context across the United States can leverage themes from this study to further explore how therapy providers screen, assess, and document cognition. Future studies then can (a) identify and test how to modify contextual variables (e.g., documentation platform, organizational culture) to enhance delivery of standardized cognitive assessments and (b) explore the influence of these efforts on patient and health system outcomes.

5.0 Discussion

At least thirty to sixty percent of older adults in post-acute care experience cognitive impairments that co-occur with their index diagnosis.^{11,13,14,17,18,38} There is a need to address quality of care for this population given existing disparities in the prevalence and outcomes associated with cognitive impairments.¹⁵⁹⁻¹⁶¹ As a first step in improving care quality, this dissertation study characterized current practices of identifying cognitive impairments in post-acute care.^{62,63}

This dissertation applied sequential mixed methods to understand current practices. Through merging Medicare claims and electronic health record data, the study team examined the processes of cognitive screening and assessment, as well as its relationship with patient factors and outcomes (Chapter 2). The study team then explored therapy provider experiences across postacute settings of the processes and influences of identifying cognitive impairments (Chapter 3). Finally, the study team integrated data to identify similarities and differences between clinical documentation and provider reports of cognitive screening and assessment (Chapter 4). This chapter presents a synthesis of findings according to the conceptual framework domains. Based on this synthesis and limitations of the studies, future directions for research are presented to improve the quality of care for older adults with cognitive impairments.

5.1 Synthesis of Findings

Synthesis of findings across the three studies are presented below according to the metadomains of the conceptual framework: *process, context*, and *outcomes* (Figure 1).

5.1.1 Processes

The main *process* takeaway from the mixed methods study was that actions providers take around cognitive screening and assessment were not consistently reflected in their documentation. One rationale for the misalignment may be that there were varying goals for documentation. At times, therapists reported the discrete or standard fields for documenting screening and assessment were not sufficient for fully communicating their findings of assessments with team members, so they used their clinical judgment to illustrate findings in narrative text fields. At other times, therapists used the structure of the documentation to guide their evaluation approach, where documenting on the discrete fields aligned with their workflow. While therapists appreciated the individualized approach as it related to their own documentation of cognition, they discussed that the lack of standardization decreased the usefulness of other providers' notes, as the content and location of cognitive status varied so greatly.

Findings are consistent with broader literature that has identified multiple purposes of electronic health record documentation. For example, literature has identified goals of documentation may include ensuring high quality care, determining reimbursement, driving quality improvement and clinical research studies, and influencing policy decisions on how care will be paid for in future.^{147,156}

Indeed, the healthcare system has become reliant on electronic health records as a means of coordinating care, obtaining reimbursement, and informing treatment approaches.^{147,156} The Improving Medicare Post-Acute Care Transformation Act of 2014 has required the implementation of standard data elements across post-acute care settings to promote care coordination and measurement of patient outcomes across settings, including for cognitive status.^{4,5} Colloquially, the phrase "if you didn't document it, it didn't happen" reinforces the importance of accurate documentation for reimbursement, accountability, and quality assurance purposes.¹⁶² Given the varying goals of documentation, it is unsurprising to find varying habits across therapy disciplines and settings. Findings have important implications for reimbursement, standardization of data elements for cognition, and care coordination as efforts are made to improve quality of care for older adults with cognitive impairments.

5.1.2 Context

The main *context* takeaway was that factors beyond patient diagnosis influence therapists' approach to cognitive screening and assessment. Across all studies, diagnosis and medical conditions were consistently associated with documentation of cognitive screening. Diagnosis of stroke was associated with documentation of cognitive screening in the quantitative study. In the qualitative study, stroke, urinary tract infection, history of dementia or delirium, or intensive care unit stay were consistently endorsed by therapists as factors that alerted them to screen for cognitive impairments. There were also important factors at the provider, organizational, and environmental level providers reported influenced their approach in the qualitative study.

measured or available in quantitative data in terms of what factors influenced cognitive screening or assessment.¹⁵⁴

Specifically, the involvement of informal caregivers, provider years of experience, or organizational culture all influenced therapists' approaches to cognitive screening and assessment. Yet, these factors were not measured in the quantitative study. Indeed, these factors have also been linked to uptake of evidence-based practice and promotion of improved patient outcomes. For example, the presence, availability, and engagement of informal caregivers has important implications for discharge disposition and outcomes for older adults with cognitive impairments.^{163,164} Provider educational and work experiences have been shown to influence their attitudes and uptake of evidence-based practices.^{164,165} Organizational management and culture also may have a strong influence on the degree to which processes of care are implemented that promote improved outcomes.^{164,165} To promote data standardization of documentation of cognition in post-acute care in a manner that promotes improved patient outcomes, availability of informal caregivers, provider years of experience, and organizational culture are all important contextual factors to consider for future studies and quality improvement efforts.¹⁶⁴

5.1.3 Outcomes

The relationship between cognitive screening and assessment documentation with patient outcomes from these studies was unclear. Specifically in the quantitative study, there was not a significant relationship between documentation of cognitive screening or assessment with 30-day readmissions. However, lack of precision in the independent variable and dependent variable limited the strength of this analysis. Specifically, the independent variable of documentation of cognitive screening or assessment was collapsed into a binary variable by any therapy provider. Differences in discipline-specific practices and follow up treatments once cognition was screened or assessed were not measured. The dependent variable of 30-day readmissions was limited to one health system, so could not capture any utilization outside that health system. In the qualitative study, therapy providers stressed the importance of screening and assessing cognition to determine discharge disposition and inform discharge planning. Thus, qualitative reports suggest therapy providers conducted cognitive screening and assessment to inform a safe discharge plan.

The overall results of the three studies suggest that one cannot assume there is not a relationship between documentation of cognitive screening or assessment with patient outcomes. Indeed, 30-day readmissions has been shown to be a problematic quality metric depending on how rules are applied to determine readmissions.¹⁶⁶

5.2 Limitations

These studies aimed to examine health disparities in both the quantitative and qualitative studies. Specifically, the quantitative study included an examination of the relationship between documentation of cognitive screening with (a) patient race and (b) social determinants of health (e.g., education) measured at the facility level. The qualitative study sampling frame included recruiting sites with variation in patient populations served by including sites with the highest quartile of representation of Black/African American patients within this health system. These decisions were driven known disparities by race and ethnicity in cognitive status for adults and older adults in post-acute care.¹⁵⁹⁻¹⁶¹ These studies did not find any differences in documentation of cognitive screening or assessment by age, race, or average education status or income of the county where the post-acute care site was located. Further, therapy providers did not report that

social identities influenced their approach to cognition. Yet, the patient population in the quantitative study was over 91% White, which is less diverse than the national averages of Medicare patient populations.¹¹² Small sample sizes for patients identifying as African American or "other" may have limited the possibility to capture any differences in care delivery or outcomes. The qualitative sample included providers self-identifying as over 94% non-Hispanic White, also limiting generalizability of results. Given that data were from one health system, in one health region, and with limited variation in race and ethnicity, results may not generalize to minoritized populations, who experience cognitive impairments at higher rates.

5.3 Future Directions

Given the main points and limitations across the three studies, future directions according to process, context, and outcomes are presented.

5.3.1 Process

Patients with cognitive impairments, their caregivers, and providers need to be engaged as policymakers and researchers implement standard measures of cognition across post-acute settings.¹⁶⁷ Engaging the triad of patients, caregivers, and providers can help identify priorities for screening, assessing, and addressing cognitive impairments in post-acute care.¹⁶⁷⁻¹⁶⁹ Researchers have used a Delphi approach as a strategy to identify overlapping care priorities across stakeholder groups.¹⁷⁰ This approach involves a data gathering phase which can involve a combination of qualitative interviews with patients, caregivers, and providers, as well as literature searches.¹⁷⁰⁻¹⁷²

Iterative rounds of feedback with transparency on how others are responding can be used to identify care priorities.¹⁷⁰⁻¹⁷² Results can inform efforts to standardize data assessment elements as well as treatment protocols for older adults with cognitive impairments in post-acute care.¹⁷⁰

5.3.2 Context

Given the national disparities that exist for patients with cognitive impairments and the limited variation in patient race for this sample, more research to understand care delivery and outcomes for adults with cognitive impairments is warranted. There are multiple avenues for future research. First, future quantitative studies could include more geographic regions with greater diversity by race and ethnicity.¹⁷³ These studies could prioritize collecting patient-level data on social determinants of health.¹⁷⁴ Further, studies for older adults tend to use age 65 or older as an inclusion criteria, aligning with Medicare beneficiaries. For adults identifying as members of racial or ethnic minority groups, cognitive impairments may occur earlier due to weathering.³¹ Thus, excluding individuals who do not meet the age criteria cutoff may further exacerbate disparities.³¹

Qualitatively, including patient perspectives and experiences who identify as members of vulnerable populations is a critical next step.^{175,176} Given mistrust in the healthcare system, there is often underrepresentation of vulnerable populations in the research, which could exacerbate disparities.^{175,176} Using stakeholder and community engagement to intentionally recruit vulnerable populations is critical.^{175,176}

5.3.3 Outcomes

To advance understanding of care processes that lead to optimal outcomes, there are two main strategies for future research. First, studies could include additional measures of patient outcomes beyond 30-day hospital readmissions. Specifically, community discharge and function are two key outcomes prioritized by stakeholders.^{77,177} Community discharge, or "getting home and staying home", is an outcome prioritized by patients and caregivers that may be a more optimal measure of effective post-acute care processes.^{77,177} Additionally, with the implementation of standard data elements for function across post-acute care settings, there is an opportunity to measure the relationship of functional outcomes (e.g., self-care, mobility) with documentation of cognitive screening and assessment.^{108,116}

Secondly, studies could benefit from including a mediating variable of delivery of cognitive intervention. ^{178,179} This is due to the expectation that cognitive screening or assessment by therapy providers would result in interventions to address those impairments (e.g., metacognitive training, caregiver training), which ultimately would improve patient outcomes.^{47,56} Including a mediating variable of cognitive intervention could strengthen the meaningfulness of analyses examining the relationship between documentation of cognitive screening and assessment.^{178,179}

79

5.4 Conclusion

This dissertation used mixed methods to examine current therapy practices of cognitive screening, assessment, and documentation. The findings uncovered misalignment between therapists' actions and documentation in post-acute care. Next steps can explore how to equitably improve systematic implementation of cognitive assessment and documentation in post-acute care. Future implementation efforts should include a health equity lens and stakeholder engagement to identify priorities for cognitive impairments with representative patient and provider populations. This research can inform efforts that improve care quality and equity for older adults with cognitive impairments.

Bibliography

- 1. Ackerly DC, Grabowski DC. Post-acute care reform—beyond the ACA. *N Engl J Med.* 2014;370(8):689-691.
- 2. Jenq GY, Tinetti ME. Post–acute care: who belongs where? *JAMA internal medicine*. 2015;175(2):296-297.
- 3. Giles GM, Edwards DF, Morrison MT, Baum C, Wolf TJ. Screening for functional cognition in postacute care and the Improving Medicare Post-Acute Care Transformation (IMPACT) Act of 2014. *American Journal of Occupational Therapy*. 2017;71(5):7105090010p7105090011-7105090010p7105090016.
- 4. DeJong G. Coming to terms with the IMPACT Act of 2014. *American Journal of Occupational Therapy*. 2016;70(3):7003090010p7003090011-7003090010p7003090016.
- 5. Shier V, Edelen MO, McMullen TL, et al. Standardized assessment of cognitive function of post-acute care patients. *Journal of the American Geriatrics Society*. 2022;70(4):1001-1011.
- 6. Vahia VN. Diagnostic and statistical manual of mental disorders 5: A quick glance. *Indian journal of psychiatry*. 2013;55(3):220-223.
- 7. Force USPST, Owens DK, Davidson KW, et al. Screening for Cognitive Impairment in Older Adults: US Preventive Services Task Force Recommendation Statement. *JAMA*. 2020;323(8):757-763.
- 8. Rodakowski J, Skidmore, E. R. Reynolds, C. F. Dew, M. A. Butters, M. A. Holm, M. B. Lopez, O. L. Rogers, J. C. Can performance on daily activities discriminate between older adults with normal cognitive function and those with mild cognitive impairment? *Journal of the American Geriatrics Society*. 2014.
- 9. O'Brien K. Screening for Cognitive Impairment Is Important and Will Reduce Burdens on Our Healthcare System. *Advances in Geriatric Medicine and Research*. 2020;2(2).
- 10. Gillis C, Mirzaei F, Potashman M, Ikram MA, Maserejian N. The incidence of mild cognitive impairment: A systematic review and data synthesis. *Alzheimer's & Dementia: Diagnosis, Assessment & Disease Monitoring.* 2019;11:248-256.
- 11. Joray S, Wietlisbach V, Büla CJ. Cognitive impairment in elderly medical inpatients: detection and associated six-month outcomes. *The American Journal of Geriatric Psychiatry: Official Journal of the American Association for Geriatric Psychiatry.* 2004;12(6):639-647.
- 12. Amini R, Chee KH, Swan J, Mendieta M, Williams T. The level of cognitive impairment and likelihood of frequent hospital admissions. *Journal of aging and health*. 2019;31(6):967-988.
- 13. Amini R, Kawser B. Impact of the interaction between mild and mild-to-moderate cognitive impairment with chronic health problems on hospital admission among community-dwelling older adults. *Geriatrics & Gerontology International*. 2020;20(12):1213-1220.
- 14. Buslovich S, Kennedy GJ. Potential Effect of Screening for Subtle Cognitive Deficits on Hospital Readmission. *Journal of the American Geriatrics Society*. 2012;60(10):1980-1981.

- 15. Sun J-H, Tan L, Yu J-T. Post-stroke cognitive impairment: epidemiology, mechanisms and management. *Annals of translational medicine*. 2014;2(8).
- 16. Sexton E, McLoughlin A, Williams DJ, et al. Systematic review and meta-analysis of the prevalence of cognitive impairment no dementia in the first year post-stroke. *European stroke journal*. 2019;4(2):160-171.
- 17. Virani SS, Alonso A, Benjamin EJ, et al. Heart disease and stroke statistics—2020 update: a report from the American Heart Association. *Circulation*. 2020;141(9):e139-e596.
- 18. Centers for Medicare and Medicaid Services. *Nursing Home Data. Compendium 2015 Edition.* 2015.
- 19. Stewart R, Richards M, Brayute C, Mann A. Vascular Risk and Cognitive Impairment in an Older, British, African-Caribbean Population. *Journal of the American Geriatrics Society*. 2001;49(3):263-269.
- 20. Alzheimer's Association. 2019 Alzheimer's disease facts and figures. *Alzheimer's & Dementia*. 2019;15:321-387.
- 21. De Vriendt P, Gorus E, Cornelis E, Velghe A, Petrovic M, Mets T. The process of decline in advanced activities of daily living: a qualitative explorative study in mild cognitive impairment. *International Psychogeriatrics*. 2012;24(6):974-986.
- 22. Jekel K, Damian M, Wattmo C, et al. Mild cognitive impairment and deficits in instrumental activities of daily living: a systematic review. *Alzheimer's Research & Therapy*. 2015;7(1):17.
- 23. Sloan FA, Wang J. Disparities among older adults in measures of cognitive function by race or ethnicity. *The Journals of Gerontology Series B: Psychological Sciences and Social Sciences.* 2005;60(5):P242-P250.
- 24. Zhang Z, Hayward MD, Yu Y-L. Life course pathways to racial disparities in cognitive impairment among older Americans. *Journal of Health and Social Behavior*. 2016;57(2):184-199.
- 25. Chase J-AD, Russell D, Huang L, Hanlon A, O'Connor M, Bowles KH. Relationships between race/ethnicity and health care utilization among older post-acute home health care patients. *Journal of Applied Gerontology*. 2020;39(2):201-213.
- 26. Lind KE, Hildreth K, Lindrooth R, Morrato E, Crane LA, Perraillon MC. The effect of direct cognitive assessment in the Medicare annual wellness visit on dementia diagnosis rates. *Health Services Research*. 2021;56(2):193-203.
- 27. Byrd DR, Gonzales E, Beatty Moody DL, et al. Interactive effects of chronic health conditions and financial hardship on episodic memory among older blacks: Findings from the Health and Retirement Study. *Research in Human Development*. 2020;17(1):41-56.
- 28. Díaz-Venegas C, Downer B, Langa KM, Wong R. Racial and ethnic differences in cognitive function among older adults in the USA. *International journal of geriatric psychiatry*. 2016;31(9):1004-1012.
- 29. Potter GG, Plassman BL, Burke JR, et al. Cognitive performance and informant reports in the diagnosis of cognitive impairment and dementia in African Americans and whites. *Alzheimer's & Dementia.* 2009;5(6):445-453.
- 30. Umberson D, Donnelly R, Xu M, Farina M, Garcia MA. Death of a Child Prior to Midlife, Dementia Risk, and Racial Disparities. *The Journals of Gerontology: Series B*. 2020;75(9):1983-1995.

- 31. Forrester SN, Gallo JJ, Whitfield KE, Thorpe Jr RJ. A framework of minority stress: From physiological manifestations to cognitive outcomes. *The Gerontologist*. 2019;59(6):1017-1023.
- 32. Forrester SN, Taylor JL, Whitfield KE, Thorpe RJ. Advances in Understanding the Causes and Consequences of Health Disparities in Aging Minorities. *Current Epidemiology Reports*. 2020;7(2):59-67.
- 33. FitzGerald C, Hurst S. Implicit bias in healthcare professionals: a systematic review. *BMC medical ethics*. 2017;18(1):1-18.
- 34. Allali G, Launay CP, Blumen HM, et al. Falls, Cognitive Impairment, and Gait Performance: Results From the GOOD Initiative. *Journal of the American Medical Directors Association*. 2017;18(4):335-340.
- 35. Muir SW, Gopaul K, Montero Odasso MM. The role of cognitive impairment in fall risk among older adults: a systematic review and meta-analysis. *Age and Ageing*. 2012;41(3):299-308.
- 36. Fogg C, Meredith P, Culliford D, Bridges J, Spice C, Griffiths P. Cognitive impairment is independently associated with mortality, extended hospital stays and early readmission of older people with emergency hospital admissions: a retrospective cohort study. *International journal of nursing studies*. 2019;96:1-8.
- 37. Mitsutake S, Ishizaki T, Tsuchiya-Ito R, et al. Association of cognitive impairment severity with potentially avoidable readmissions: A retrospective cohort study of 8897 older patients. *Alzheimer's & Dementia: Diagnosis, Assessment & Disease Monitoring.* 2021;13(1).
- 38. Callahan KE, Lovato JF, Miller ME, Easterling D, Snitz B, Williamson JD. Associations between mild cognitive impairment and hospitalization and readmission. *Journal of the American Geriatrics Society*. 2015;63(9):1880-1885.
- 39. Agarwal KS, Kazim R, Xu J, Borson S, Taffet GE. Unrecognized cognitive impairment and its effect on heart failure readmissions of elderly adults. *Journal of the American Geriatrics Society*. 2016;64(11):2296-2301.
- 40. Fischer BL, Gleason CE, Gangnon RE, Janczewski J, Shea T, Mahoney JE. Declining cognition and falls: role of risky performance of everyday mobility activities. *Physical therapy*. 2014;94(3):355-362.
- 41. Manemann SM, Chamberlain AM, Boyd CM, et al. Fall risk and outcomes among patients hospitalized with cardiovascular disease in the community. *Circulation: Cardiovascular Quality and Outcomes*. 2018;11(8):e004199.
- 42. Hoffman GJ, Liu H, Alexander NB, Tinetti M, Braun TM, Min LC. Posthospital fall injuries and 30-day readmissions in adults 65 years and older. *JAMA network open*. 2019;2(5):e194276-e194276.
- 43. Brigola AG, Ottaviani AC, da Silva Alexandre T, Luchesi BM, Pavarini SCI. Cumulative effects of cognitive impairment and frailty on functional decline, falls and hospitalization: a four-year follow-up study with older adults. *Archives of gerontology and geriatrics*. 2020;87:104005.
- 44. Owens DK, Davidson KW, Krist AH, et al. Screening for cognitive impairment in older adults: US preventive services task force recommendation statement. *Jama*. 2020;323(8):757-763.
- 45. World Health Organization. *Delivering Quality Health Services: A Global Imperative*. OECD Publishing; 2018.

- 46. Seitz DP, Gill SS, Austin PC, et al. Rehabilitation of older adults with dementia after hip fracture. *Journal of the American Geriatrics Society*. 2016;64(1):47-54.
- 47. Resnick B, Beaupre L, McGilton KS, et al. Rehabilitation interventions for older individuals with cognitive impairment post-hip fracture: a systematic review. *Journal of the American Medical Directors Association*. 2016;17(3):200-205.
- 48. Cogan AM, Weaver JA, Davidson LF, Khromouchkine N, Mallinson T. Association of therapy time and cognitive recovery in stroke patients in post-acute rehabilitation. *Journal of the American Medical Directors Association*. 2021;22(2):453-458. e453.
- 49. Holsinger T, Deveau J, Boustani M, Williams JW, Jr. Does this patient have dementia? *Jama*. 2007;297(21):2391-2404.
- 50. Belchior P, Korner-Bitensky N, Holmes M, Robert A. Identification and assessment of functional performance in mild cognitive impairment: A survey of occupational therapy practices. *Australian occupational therapy journal*. 2015;62(3):187-196.
- 51. Korner-Bitensky N, Barrett-Bernstein S, Bibas G, Poulin V. National survey of Canadian occupational therapists' assessment and treatment of cognitive impairment post-stroke. *Australian Occupational Therapy Journal*. 2011;58(4):241-250.
- 52. Rogers J. Performance assessment of self-care skills. *Rehabilitation Psychology*. 1989.
- 53. Nasreddine ZS, Phillips NA, Bédirian V, et al. The Montreal Cognitive Assessment, MoCA: a brief screening tool for mild cognitive impairment. *Journal of the American Geriatrics Society*. 2005;53(4):695-699.
- 54. Shami A, Brennan M, Marie PS, Lindenauer PK, Stefan MS. The association of cognitive impairment as screened by the Mini-Cog with long term post-hospitalization outcomes. *Archives of gerontology and geriatrics*. 2019;85:103916.
- 55. Leland NE, Lepore M, Wong C, et al. Delivering high quality hip fracture rehabilitation: the perspective of occupational and physical therapy practitioners. *Disability and rehabilitation*. 2018;40(6):646-654.
- 56. Cicerone KD, Goldin Y, Ganci K, et al. Evidence-based cognitive rehabilitation: systematic review of the literature from 2009 through 2014. *Archives of physical medicine and rehabilitation*. 2019;100(8):1515-1533.
- 57. Swiatek DP, Jewell VD. Cognitive Evaluation: Is It Time to Require Standardized Assessments? *Internet Journal of Allied Health Sciences and Practice*. 2020;18(1):12.
- 58. Patnode CD, Perdue LA, Rossom RC, et al. Screening for cognitive impairment in older adults: updated evidence report and systematic review for the US Preventive Services Task Force. *Jama*. 2020;323(8):764-785.
- 59. Petersen RC, Yaffe K. Issues and questions surrounding screening for cognitive impairment in older patients. *JAMA*. 2020;323(8):722-724.
- 60. Holmqvist K, Kamwendo K, Ivarsson A-B. Occupational therapists' descriptions of their work with persons suffering from cognitive impairment following acquired brain injury. *Scandinavian Journal of Occupational Therapy.* 2009;16(1):13-24.
- 61. Wolf TJ, Barco, P. P., Giles, G. M. Functional Cognition: Understanding the Importance to Occupational Therapy. In. *OT Practice*: American Occupational Therapy Association; 2019.
- 62. Leland N, Wong C, Martinez J, et al. Fall Prevention in Postacute Care: Best Practices Versus Documented Practices. *American Journal of Occupational Therapy*. 2017;71(4_Supplement_1):7111510161p7111510161-7111510161p7111510161.

- 63. Beaulieu CL, Dijkers MP, Barrett RS, et al. Occupational, Physical, and Speech Therapy Treatment Activities During Inpatient Rehabilitation for Traumatic Brain Injury. *Archives of Physical Medicine and Rehabilitation*. 2015;96(8, Supplement):S222-S234.e217.
- 64. Ganz DA, Almeida S, Roth CP, Reuben DB, Wenger NS. Can structured data fields accurately measure quality of care? The example of falls. *Journal of Rehabilitation Research and Development*. 2012;49(9):1411.
- 65. Doubova SV, Lamadrid-Figueroa H, Pérez-Cuevas R. Use of electronic health records to evaluate the quality of care for hypertensive patients in Mexican family medicine clinics. *Journal of Hypertension*. 2013;31(8):1714-1723.
- 66. Baker DW, Persell SD, Thompson JA, et al. Automated review of electronic health records to assess quality of care for outpatients with heart failure. *Annals of Internal Medicine*. 2007;146(4):270-277.
- 67. Santry HP, Strassels SA, Ingraham AM, et al. Identifying the fundamental structures and processes of care contributing to emergency general surgery quality using a mixed-methods Donabedian approach. *BMC Medical Research Methodology*. 2020;20(1):1-19.
- 68. Blandford A, Furniss D, Galal-Edeen G, Chumbley G, Wei L, Franklin B. Intravenous infusion practices across England and their impact on patient safety: a mixed-methods observational study. *Health Services and Delivery Research*. 2020;8(7):1-116.
- 69. Farr M, Cressey P. Understanding staff perspectives of quality in practice in healthcare. *BMC Health Services Research*. 2015;15(1):123.
- 70. Fetters MD, Curry LA, Creswell JW. Achieving integration in mixed methods designs principles and practices. *Health services research*. 2013;48(6pt2):2134-2156.
- 71. Creswell JW, Clark VLP. *Designing and conducting mixed methods research*. Sage publications; 2017.
- 72. Ivankova NV, Creswell JW, Stick SL. Using mixed-methods sequential explanatory design: From theory to practice. *Field methods*. 2006;18(1):3-20.
- 73. Donabedian A. Evaluating the quality of medical care. *The Milbank Memorial Fund Quarterly*. 1966;44(3):166-206.
- 74. Snell LA. Nurses' perceptions of quality within the neonatal continuum of care: A qualitative approach using Donabedian's Conceptual Framework. 2020.
- 75. Carayon P, Wetterneck TB, Rivera-Rodriguez AJ, et al. Human factors systems approach to healthcare quality and patient safety. *Applied Ergonomics*. 2014;45(1):14-25.
- 76. Werner NE, Ponnala S, Doutcheva N, Holden RJ. Human factors/ergonomics work system analysis of patient work: state of the science and future directions. *International Journal for Quality in Health Care*. 2021;33(Supplement_1):60-71.
- 77. Leland NE, Crum K, Phipps S, Roberts P, Gage B. Advancing the value and quality of occupational therapy in health service delivery. *American Journal of Occupational Therapy*. 2015;69(1):6901090010p6901090011-6901090010p6901090017.
- 78. Dahlke S, Meherali S, Chambers T, Freund-Heritage R, Steil K, Wagg A. The Care of Older Adults Experiencing Cognitive Challenges: How Interprofessional Teams Collaborate. *Can J Aging*. 2017;36(4):485-500.
- 79. Doll J, Malloy J, Bland J. The Promise of Interoperability. *American Journal of Occupational Therapy*. 2021;75(4):7504090010p7504090011-7504090010p7504090017.
- 80. DeJong G, Hsieh C-H, Putman K, Smout RJ, Horn SD, Tian W. Physical therapy activities in stroke, knee arthroplasty, and traumatic brain injury rehabilitation: their variation,

similarities, and association with functional outcomes. *Physical therapy*. 2011;91(12):1826-1837.

- 81. Rogers L, De Brún A, McAuliffe E. Defining and assessing context in healthcare implementation studies: a systematic review. *BMC health services research*. 2020;20(1):1-24.
- 82. Wesley DB, Boxley C, Kurgatt S, King CJ, Miller KE. The Intersection of Human Factors Engineering and Health Equity. In: *Advancing Diversity, Inclusion, and Social Justice Through Human Systems Engineering.* CRC Press; 2019:63-78.
- 83. Ray KN, Miller E. Strengthening stakeholder-engaged research and research on stakeholder engagement. *Journal of comparative effectiveness research*. 2017;6(4):375-389.
- 84. Forsythe LP, Ellis LE, Edmundson L, et al. Patient and stakeholder engagement in the PCORI pilot projects: description and lessons learned. *Journal of general internal medicine*. 2016;31(1):13-21.
- 85. Boaz A, Hanney S, Borst R, O'Shea A, Kok M. How to engage stakeholders in research: design principles to support improvement. *Health Research Policy and Systems*. 2018;16(1):60.
- 86. Holden RJ, Valdez RS, Anders S, et al. The patient factor: Involving patient and family stakeholders as advisors, co-designers, citizen scientists, and peers. Paper presented at: Proceedings of the Human Factors and Ergonomics Society Annual Meeting2020.
- 87. Donabedian A. The seven pillars of quality. *Archives of Pathology & Laboratory Medicine*. 1990;114(11):1115-1118.
- 88. Linkens A, Milosevic V, van der Kuy P, Damen-Hendriks V, Mestres Gonzalvo C, Hurkens K. Medication-related hospital admissions and readmissions in older patients: an overview of literature. *International Journal of Clinical Pharmacy*. 2020:1-9.
- 89. Petry H, Ernst J, Steinbrüchel-Boesch C, Altherr J, Naef R. The acute care experience of older persons with cognitive impairment and their families: A qualitative study. *International Journal of Nursing Studies*. 2019;96:44-52.
- 90. Rochette AD, Alexander NB, Cigolle CT, et al. Cognitive status as a robust predictor of repeat falls in older Veterans in post-acute care. *Aging Clinical and Experimental Research*. 2020:1-6.
- 91. Burgdorf JG, Amjad H, Bowles KH. Cognitive impairment associated with greater care intensity during home health care. *Alzheimer's & Dementia*. 2021.
- 92. Goodman DC, Fisher ES, Chang C-H. *After hospitalization: A Dartmouth atlas report on post-acute care for Medicare beneficiaries.* The Dartmouth Institute;2011.
- 93. Rao VU, Chugh AR, Stark K, McClory D, Gorodeski EZ. Influence of a Novel Multidisciplinary Cognitive Impairment Intervention on Post-Acute Care in an Inpatient Community-Based HFrEF Cohort. *Journal of Cardiac Failure*. 2019;25(8):S60.
- 94. Rouch SA, Skidmore, E.R., Leland, N.E. AOTA Quality Project: Characterizing contemporary practice to inform quality measure development: Findings from Phase II. Unversity of Pittsburgh: University of Pittsburgh;2020.
- 95. Giles GM, Edwards DF, Baum C, et al. Making Functional Cognition a Professional Priority. *The American journal of occupational therapy : official publication of the American Occupational Therapy Association.* 2020;74(1):7401090010p7401090011-7401090010p7401090016.

- 96. Darin-Mattsson A, Fors S, Kåreholt I. Different indicators of socioeconomic status and their relative importance as determinants of health in old age. *International Journal for Equity in Health.* 2017;16(1):1-11.
- 97. Virapongse A, Misky GJ. Self-identified social determinants of health during transitions of care in the medically underserved: a narrative review. *Journal of general internal medicine*. 2018;33(11):1959-1967.
- 98. U.S. Census Bureau. In: U.S. Census Bureau, ed. https://data.census.gov/cedsci/2017.
- 99. Tian W. An all-payer view of hospital discharge to postacute care, 2013: Statistical Brief# 205. 2016.
- 100. Reisberg B, Ferris SH, de Leon MJ, Crook T. The Global Deterioration Scale for assessment of primary degenerative dementia. *The American Journal of Psychiatry*. 1982.
- 101. Baum C, Morrison T, Hahn M, Edwards D. Executive function performance test. *American Journal of Occupational Therapy*. 2013.
- 102. Folstein MF, Folstein SE, McHugh PR. "Mini-mental state": a practical method for grading the cognitive state of patients for the clinician. *Journal of Psychiatric Research*. 1975;12(3):189-198.
- 103. Tariq SH, Tumosa N, Chibnall JT, Perry MH, Morley JE. Comparison of the Saint Louis University Mental Status Examination and the Mini-Mental State Examination for Detecting Dementia and Mild Neurocognitive Disorder—A Pilot Study. *The American Journal of Geriatric Psychiatry*. 2006;14(11):900-910.
- 104. Austin SR, Wong Y-N, Uzzo RG, Beck JR, Egleston BL. Why summary comorbidity measures such as the Charlson comorbidity index and Elixhauser score work. *Med Care*. 2015;53(9):e65.
- 105. Weech-Maldonado R, Lord J, Pradhan R, et al. High Medicaid Nursing Homes: Organizational and Market Factors Associated With Financial Performance. *Inquiry: A Journal of Medical Care Organization, Provision and Financing.* 2019;56:46958018825061-46958018825061.
- 106. Weech-Maldonado R, Neff G, Mor V. Does quality of care lead to better financial performance?: the case of the nursing home industry. *Health Care Manage R*. 2003;28(3):201-216.
- 107. Kiernan K. Insights into using the GLIMMIX procedure to model categorical outcomes with random effects. *Paper*. 2018;2179:8-11.
- 108. McMullen TL, Mandl SR, Pratt MJ, Van CD, Connor BA, Levitt AF. The IMPACT Act of 2014: Standardizing patient assessment data to support care coordination, quality outcomes, and interoperability. *Journal of the American Geriatrics Society*. 2022;70(4):975-980.
- 109. D'Souza CE, Greenway MR, Graff-Radford J, Meschia JF. Cognitive Impairment in Patients with Stroke. Paper presented at: Seminars in neurology2021.
- 110. Rait G, Fletcher A, Smeeth L, et al. Prevalence of cognitive impairment: results from the MRC trial of assessment and management of older people in the community. *Age and Ageing*. 2005;34(3):242-248.
- 111. Kitsis P, Zisimou T, Gkiatas I, et al. Postoperative Delirium and Postoperative Cognitive Dysfunction in Patients with Elective Hip or Knee Arthroplasty: A Narrative Review of the Literature. *Life*. 2022;12(2):314.
- 112. MedPAC. Section 2: Medicare beneficiary demographics. 2020.

- 113. Chan KS, Fowles JB, Weiner JP. Review: Electronic Health Records and the Reliability and Validity of Quality Measures: A Review of the Literature. *Medical Care Research and Review*. 2010;67(5):503-527.
- 114. Lazar EJ, Fleischut P, Regan BK. Quality Measurement in Healthcare. *Annual Review of Medicine*. 2013;64(1):485-496.
- 115. Cheng EM, Sanders AE, Cohen AB, Bever CT. Quality measurement It's here to stay. *Neurology: Clinical Practice*. 2014:10.1212/CPJ. 00000000000078.
- 116. Chen EK, Edelen MO, McMullen T, et al. Developing standardized patient assessment data elements for Medicare post-acute care assessments. *Journal of the American Geriatrics Society*. 2022;70(4):981-990.
- 117. Barber EA, Everard T, Holland AE, Tipping C, Bradley SJ, Hodgson CL. Barriers and facilitators to early mobilisation in intensive care: a qualitative study. *Australian critical care*. 2015;28(4):177-182.
- 118. Roberta Heale R, James S, Garceau ML. A multiple-case study in nurse practitioner-led clinics: an exploration of the quality of care for patients with multimorbidity. *Nursing Leadership.* 2016;29(3).
- 119. Yin RK. Design and methods. *Case study research*. 2003;3(9.2).
- 120. Yin RK. The abridged version of case study research. *Handbook of applied social research methods*. 1998;2:229-259.
- 121. Baxter P, Jack S. Qualitative Case Study Methodology: Study Design and Implementation for Novice Researchers. *Qualitative Report.* 2010;13.
- 122. Vohra V. Using the multiple case study design to decipher contextual leadership behaviors in Indian organizations. *Electronic Journal of Business Research Methods*. 2014;12(1):pp54-65-pp54-65.
- 123. Toles M, Colón-Emeric C, Naylor MD, Barroso J, Anderson RA. Transitional care in skilled nursing facilities: a multiple case study. *BMC health services research*. 2016;16(1):1-14.
- 124. Battles J, Lilford R. Organizing patient safety research to identify risks and hazards. *BMJ Quality & Safety.* 2003;12(suppl 2):ii2-ii7.
- 125. Coyle YM, Battles J. Using antecedents of medical care to develop valid quality of care measures. *International Journal for Quality in Health Care*. 1999;11(1):5-12.
- 126. Molnar FJ, Benjamin S, Hawkins SA, Briscoe M, Ehsan S. One size does not fit all: choosing practical cognitive screening tools for your practice. *Journal of the American Geriatrics Society*. 2020;68(10):2207-2213.
- 127. Ellen ME, Léon G, Bouchard G, Lavis JN, Ouimet M, Grimshaw JM. What supports do health system organizations have in place to facilitate evidence-informed decision-making? A qualitative study. *Implementation Science*. 2013;8(1):1-19.
- 128. Liang S, Kegler MC, Cotter M, et al. Integrating evidence-based practices for increasing cancer screenings in safety net health systems: a multiple case study using the Consolidated Framework for Implementation Research. *Implementation Science*. 2016;11(1):109.
- 129. Oliver S, Kandadi KR. How to develop knowledge culture in organizations? A multiple case study of large distributed organizations. *Journal of knowledge management.* 2006.
- 130. Stake RE. *Multiple case study analysis*. Guilford press; 2013.
- 131. Thompson T, Talapatra D, Hazel CE, Coleman J, Cutforth N. Thriving with Down syndrome: A qualitative multiple case study. *Journal of Applied Research in Intellectual Disabilities*. 2020;33(6):1390-1404.

- 132. Carlson JA. Avoiding traps in member checking. *Qualitative Report.* 2010;15(5):1102-1113.
- 133. Rouch SA, Klinedinst, T.C., White, J.S., Leland, N.E. Exploring Occupational Therapists' Experiences in U.S. Primary Care Settings: A Qualitative Study (2022). *American Journal of Occupational Therapy*, 76(1).
- 134. Gustafsson J. Single case studies vs. multiple case studies: A comparative study. In:2017.
- 135. Saldana J. Writing analytic memos about narrative and visual data. In: *The coding manual for qualtitative researchers, 3rd edition.* London: Sage; 2016.
- 136. O'Connor C, Joffe H. Intercoder reliability in qualitative research: debates and practical guidelines. *International Journal of Qualitative Methods*. 2020;19:1609406919899220.
- 137. Hemmler VL, Kenney AW, Langley SD, Callahan CM, Gubbins EJ, Holder S. Beyond a coefficient: an interactive process for achieving inter-rater consistency in qualitative coding. *Qualitative Research*. 2020:1468794120976072.
- 138. Korstjens I, Moser A. Series: Practical guidance to qualitative research. Part 4: Trustworthiness and publishing. *European Journal of General Practice*. 2018;24(1):120-124.
- 139. Birks M, Chapman Y, Francis K. Memoing in qualitative research: Probing data and processes. *Journal of research in nursing*. 2008;13(1):68-75.
- 140. Chehrehnegar N, Nejati V, Shati M, et al. Early detection of cognitive disturbances in mild cognitive impairment: a systematic review of observational studies. *Psychogeriatrics*. 2020;20(2):212-228.
- 141. Wesson JC, L.Brodaty, H.Reppermund, S. Estimating functional cognition in older adults using observational assessments of task performance in complex everyday activities: A systematic review and evaluation of measurement properties. *Neuroscience and Biobehavioral Reviews.* 2016.
- 142. Marks TS, Giles GM, Al-Heizan MO, Edwards DF. Can Brief Cognitive or Medication Management Tasks Identify the Potential for Dependence in Instrumental Activities of Daily Living? *Frontiers in Aging Neuroscience*. 2020;12(33).
- 143. Edwards DFW, T. J.Marks, T.Alter, S.Larkin, V.Padesky, B. L.Spiers, M.Al-Heizan, M. O.Giles, G. M. Reliability and Validity of a Functional Cognition Screening Tool to Identify the Need for Occupational Therapy. *American Journal of Occupational Therapy*. 2019.
- 144. Giles GM, Edwards DF, Baum C, et al. Making functional cognition a professional priority. *American Journal of Occupational Therapy*. 2020;74(1):7401090010p7401090011-7401090010p7401090016.
- 145. Hillestad R, Bigelow J, Bower A, et al. Can electronic medical record systems transform health care? Potential health benefits, savings, and costs. *Health affairs*. 2005;24(5):1103-1117.
- 146. Blumenthal D, Tavenner M. The "Meaningful Use" Regulation for Electronic Health Records. *New Engl J Med.* 2010;363(6):501-504.
- 147. Nguyen L, Bellucci E, Nguyen LT. Electronic health records implementation: an evaluation of information system impact and contingency factors. *International journal of medical informatics*. 2014;83(11):779-796.
- 148. Maina IW, Belton TD, Ginzberg S, Singh A, Johnson TJ. A decade of studying implicit racial/ethnic bias in healthcare providers using the implicit association test. *Social science & medicine*. 2018;199:219-229.

- 149. Parker V. The importance of cultural competence in caring for and working in a diverse America. *Generations*. 2010;34(4):97-102.
- 150. Flowers DL. Culturally competent nursing care: A challenge for the 21st century. *Critical Care Nurse*. 2004;24(4):48-52.
- 151. McFarland MR, Mixer SJ, Webhe-Alamah H, Burk R. Ethnonursing: A qualitative research method for studying culturally competent care across disciplines. *International Journal of Qualitative Methods*. 2012;11(3):259-279.
- 152. Brownson RC, Kumanyika SK, Kreuter MW, Haire-Joshu D. Implementation science should give higher priority to health equity. *Implementation Science*. 2021;16(1):1-16.
- 153. Morgan DL. Practical strategies for combining qualitative and quantitative methods: Applications to health research. *Qualitative health research*. 1998;8(3):362-376.
- 154. Kinney AR, Bahraini N, Forster JE, Brenner LA. Factors Influencing the Implementation of Guideline-Recommended Practices for Postconcussive Sleep Disturbance and Headache in the Veterans Health Administration: A Mixed Methods Study. *Archives of Physical Medicine and Rehabilitation*. 2022.
- 155. Bowles KH, Potashnik S, Ratcliffe SJ, et al. Conducting research using the electronic health record across multi-hospital systems: semantic harmonization implications for administrators. *The Journal of nursing administration*. 2013;43(6):355.
- 156. Cowie MR, Blomster JI, Curtis LH, et al. Electronic health records to facilitate clinical research. *Clinical Research in Cardiology*. 2017;106(1):1-9.
- 157. Murdoch TB, Detsky AS. The inevitable application of big data to health care. *Jama*. 2013;309(13):1351-1352.
- 158. Scholte M, van Dulmen SA, Neeleman-Van der Steen CWM, van der Wees PJ, Nijhuisvan der Sanden MWG, Braspenning J. Data extraction from electronic health records (EHRs) for quality measurement of the physical therapy process: comparison between EHR data and survey data. *Bmc Med Inform Decis.* 2016;16(1):141.
- 159. García JJ, Warren KL. Race/ethnicity matters: differences in poststroke inpatient rehabilitation outcomes. *Ethnicity & disease*. 2019;29(4):599.
- 160. Putman K, De Wit L, Schoonacker M, et al. Effect of socioeconomic status on functional and motor recovery after stroke: a European multicentre study. *Journal of Neurology, Neurosurgery & Psychiatry.* 2007;78(6):593-599.
- 161. Rivera-Hernandez M, Rahman M, Mor V, Trivedi AN. Racial Disparities in Readmission Rates among Patients Discharged to Skilled Nursing Facilities. *J Am Geriatr Soc.* 2019;67(8):1672-1679.
- 162. Mishra S. If You Didn't Document It, It Didn't Happen: Improving Documentation of Annual Visits at Resident Clinic [14F]. *Obstetrics & Gynecology*. 2020;135:64S.
- 163. Chase J-AD, Russell D, Rice M, Abbott C, Bowles KH, Mehr DR. Caregivers' Experiences Regarding Training and Support in the Post-Acute Home Health-Care Setting. *Journal of Patient Experience*. 2019;7(4):561-569.
- 164. Jesus TS, Hoenig H. Postacute Rehabilitation Quality of Care: Toward a Shared Conceptual Framework. *Archives of Physical Medicine and Rehabilitation*. 2015;96(5):960-969.
- 165. Williams B, Perillo S, Brown T. What are the factors of organisational culture in health care settings that act as barriers to the implementation of evidence-based practice? A scoping review. *Nurse Education Today.* 2015;35(2):e34-e41.

- 166. Graham JE, Prvu Bettger J, Fisher SR, Karmarkar AM, Kumar A, Ottenbacher KJ. Duration to Admission and Hospital Transfers Affect Facility Rankings from the Postacute 30-Day Rehospitalization Quality Measure. *Health services research*. 2017;52(3):1024-1039.
- 167. Esmail L, Moore E, Rein A. Evaluating patient and stakeholder engagement in research: moving from theory to practice. *Journal of comparative effectiveness research*. 2015;4(2):133-145.
- 168. Deverka PA, Lavallee DC, Desai PJ, et al. Stakeholder participation in comparative effectiveness research: defining a framework for effective engagement. *Journal of comparative effectiveness research*. 2012;1(2):181-194.
- 169. Camden C, Shikako-Thomas K, Nguyen T, et al. Engaging stakeholders in rehabilitation research: A scoping review of strategies used in partnerships and evaluation of impacts. *Disability and Rehabilitation*. 2014;37.
- 170. Tang EY, Robinson L, Exley C, Flynn D, Stephan BC, Price C. Care priorities for stroke patients developing cognitive difficulties: a Delphi survey of UK professional views. *BMC health services research*. 2020;20(1):1-9.
- 171. Keeney S, Hasson F, McKenna HP. A critical review of the Delphi technique as a research methodology for nursing. *International journal of nursing studies*. 2001;38(2):195-200.
- 172. Diamond IR, Grant RC, Feldman BM, et al. Defining consensus: a systematic review recommends methodologic criteria for reporting of Delphi studies. *Journal of clinical epidemiology*. 2014;67(4):401-409.
- 173. U.S. Department of Health and Human Services. Inclusion of Women and Minorities as Participants in Research Involving Human Subjects. <u>https://grants.nih.gov/policy/inclusion/women-and-minorities.htm</u>. Published 2022. Updated February 9, 2022. Accessed April 10, 2022, 2022.
- 174. U.S. Department of Health and Human Services. Healthy People 2030: Social Determinants of Health.
- 175. UyBico SJ, Pavel S, Gross CP. Recruiting vulnerable populations into research: a systematic review of recruitment interventions. *Journal of general internal medicine*. 2007;22(6):852-863.
- 176. Paskett ED, Reeves KW, McLaughlin JM, et al. Recruitment of minority and underserved populations in the United States: the Centers for Population Health and Health Disparities experience. *Contemporary clinical trials.* 2008;29(6):847-861.
- 177. Xian Y, Wu J, O'Brien EC, et al. Real world effectiveness of warfarin among ischemic stroke patients with atrial fibrillation: observational analysis from Patient-Centered Research into Outcomes Stroke Patients Prefer and Effectiveness Research (PROSPER) study. *BMJ* : *British Medical Journal*. 2015;351:h3786.
- 178. Fiedler K, Schott M, Meiser T. What mediation analysis can (not) do. *Journal of Experimental Social Psychology*. 2011;47(6):1231-1236.
- 179. MacKinnon DP, Fairchild AJ, Fritz MS. Mediation analysis. *Annual review of psychology*. 2007;58:593.